

Lane County

Tax Distribution Detail

For November 8 - 14, 2018

Funds Distributed on November 28, 2018





To all Lane County Taxing Districts:

Below is a summary, and detailed documents, showing taxes paid to your district either by LGP deposit or ACH on November 28, 2018.

*Please note: Lane County is now posting all of the tax distribution reports online, this started in early 2017. We will no longer be providing year end summary reports. All of the reports are available for the entire 2017-2018 fiscal year. This information will be available at our website anytime. Please contact us if you need any assistance navigating to our website or obtaining your districts information.

The summary sheets are in alphabetical order however you may notice we have combined information for those of you who collect for multiple districts.

To find your detailed Fund Revenue Distribution sheet(s), please do a search (Ctrl+F) for your specific identifying fund-code located to the left of your district name. If you need to search for multiple districts, utilize Adobe's prior screen navigation keyboard shortcut (Alt + Left Arrow) which acts as a browser "back" button.

These reports are also available on our website at https://lanecounty.org/cms/One.aspx?portalId=3585881&pageId=4082568. If you have any questions please contact Andrew Bemiller at andrew.bemiller@co.lane.or.us.



Fund-Code	<u>District Name</u>	Tax Distribution
45-4114	Alsea School District 7J	3,663.42
60-6004	Bailey Spencer Rural Fire Protection District	53,311.26
45-4052	Bethel School District 52	6,075,259.38
47-4521	Bethel School District 52 Bond	1,879,363.31
45-4090	Blachly School District	112,980.88
67-6705	Blue River Water District	8,641.22
50-5005	City of Coburg	268,589.31
50-5006	Coburg Urban Renewal	149,284.99
50-5010	City of Cottage Grove	1,787,943.78
50-5015	City of Creswell	385,712.08
50-5030	City of Eugene	47,030,788.33
50-5031	Eugene Urban Renewal Downtown	959,386.27
50-5033	Eugene Urban Renewal Riverfront	889,921.26
50-5032	Eugene Urban Renewal SL Downtown	2.19
50-5037	Eugene 10	0.04
50-5036	Eugene Tax 13	0.06
50-5038	Eugene TD93-06	-
50-5034	Eugene Urban Renewal Special Levy-Riverfront	-
50-5039	City of Eugene-Eug93-06TD	-
50-5041	City of Eugene-Eug97-05	-
50-5035	City of Florence	1,041,534.06
50-5042	City of Florence - Local Option	0.17
50-5040	City of Junction City	1,017,185.85
50-5045	City of Lowell	55,002.42
50-5050	City of Oakridge	401,301.51
50-5055	City of Springfield	11,989,364.06
50-5057	Glenwood Urban Renewal Dist.	388,179.97
50-5056	Springfield Downtown UR	289,546.21
81-8101	Lane County Metropolitan WW Ser District	19.46
81-8102	LANE COUNTY MWWSDIL	-
50-5060	City of Veneta	611,388.75
50-5065	City of Westfir	48,618.06
60-6008	Coburg Rural Fire Protection District	240,755.56
62-6008	Coburg RFPD - Bond	35.26
45-4040	Creswell School District 40	1,902,083.06
67-6707	Creswell Water Control District	348.40



Fund-Code	District Name	Tax Distribution	
45-4066	Crow-Applegate-Lorane School District 66	640,611.52	
05-0000	Lane Education Service District	2,737,357.36	
45-4071	Lowell School District 71	534,959.85	
45-4079	Marcola School District 79J	473,318.50	
68-9010	Dearborn Island Water Control	1,915.69	
60-6020	Dexter Rural Fire Protection District	133,259.07	
74-0000	Dexter Sanitary Dist.	4,369.78	
60-6028	Eugene Rural Fire Protection District	145,962.68	
45-4004	Eugene School District 4J	42,528,156.63	
69-6925	Fern Ridge Library District	257,359.19	
45-4028	Fern Ridge School District 28J	2,409,094.44	
68-6830	Fertile District Improvement	610.20	
67-6710	Glenwood Water District	69,264.40	
60-6032	Goshen Rural Fire Protection District	254,218.97	
60-6048	Pleasant Hill Rural Fire Protection District	149,274.99	
45-4155	Harrisburg School District 7	87,162.05	
45-4055	Harrisburg School District/Wyatt	0.49	
60-6034	Hazeldell Fire District	59,660.28	
67-6715	Heceta Water District	13.25	
60-6036	Junction City Rural Fire Protection District	499,290.09	
45-4069	Junction City School District 69	2,631,326.12	
68-6835	Junction City Water Control District	103,931.54	
68-6836	Junction City Water Control District-SPECIAL	14,457.32	
60-6039	Lake Creek Rural Fire Protection District	44,360.80	
60-6086	Lake Creek RFPD - GAP Bond	0.03	
48-4180	Lane Community College	10,435,853.18	
24-1789	LANE COUNTY General Fund	15,884,296.52	
24-1900	LANE COUNTY General Fund (Late file penalty)	128,714.90	
15-1715	LANE COUNTY OPERATING GENERAL FUND	-	
290-170	Lane County Local Option	6,446,730.05	
30-0690	Lane County	-	
36-1706	Lane County General Obligation Bonds	27.70	
67-6720	Mapleton Water District	-	
56-0001	CAFR Interest Tier 1&2	22,683.86	
24-0109	Lane County Misc Fees	895,664.41	
242-576	Lane County Ext Svc Local Option - OSU	187,752.78	



66-60400 Lane Fire Authority 62.150 60-60300 Lane County Fire District #1 62.158 60-6030 Lane County Fire District 160.347.18 60-6050 Lane Library District 160.347.18 45-4143 Lincoln County School District 165 0.21 45-4170 Linn-Benton-Lincoln ESD 111.137.57 60-6042 Lorane Rural Fire Protection District 40.72.69 60-6044 Lowell RFPD - GAP Bond 0.05 57-0000 Manufactured Structure Ombudsman Fee 17.887.71 60-6060 Mapleton Fire Department 34.542.35 45-4032 Mapleton School District 32 320.035.30 67-6725 Marcola Water District 9.65.64 60-6072 McKenzie Fire & Rescue 555.063.64 62-6072 McKenzie Fire & Rescue 555.063.64 62-6072 McKenzie Fire & Rescue 55.063.64 62-6072 McKenzie Fire & Rescue 55.063.64 62-6072 McKenzie Fire & Rescue 55.063.64 62-6073 McKenzie Fire & Rescue 58.340.08	Fund-Code	District Name	Tax Distribution
69-6950 Lane Library District 160,347.18 45-4143 Lincoln County School District 165 0.21 45-4165 Lincoln County School District 165 0.21 45-4170 Linn-Benton-Lincoln ESD 11,137.57 60-6042 Lorane Rural Fire Protection District 40,782.69 60-6044 Lowell Rarla Fire Protection District 182,153.68 60-6087 Lowell RFPD - GAP Bond 0.05 57-0000 Manufactured Structure Ombudsman Fee 17,887.71 60-6090 Mapleton Fire Department 34,542.35 45-4032 Mapleton School District 32 320,035.30 67-6725 Marcola Water District 4,550.45 60-6072 McKenzie Fire & Rescue 55,063.64 62-6072 McKenzie Palisades Water Supply Corp 2,419.47 73-6727 Water District Bond Retirement - 45-4068 McKenzie School District 68 683,940.80 60-6045 Mohawk Valley Rural Fire Protection District 18,1813.75 45-4102 Monroe Rural Fire Protection District 11,1813.75 45-4000	60-6040	Lane Fire Authority	1,761,004.90
45-4143 Lincoln County School District 143 92,838.89 45-4165 Lincoln County School District 165 0.21 45-4170 Linn-Benton-Lincoln ESD 11,137.57 60-6042 Lorane Rural Fire Protection District 40,782.69 60-6044 Lowell Rural Fire Protection District 182,153.69 60-6087 Lowell RFPD - GAP Bond 0.05 57-0000 Manufactured Structure Ombudsman Fee 17,887.71 60-6060 Mapleton Fire Department 34,542.35 45-4032 Mapleton School District 32 320,035.30 67-6725 Marcola Water District 4,550.45 60-6072 McKenzie Fire & Rescue 555,063.64 62-6072 McKenzie PIPD - Bond 0.16 73-6727 McKenzie Palisades Water Supply Corp 2,419.47 73-6727 Water District Bond Retirement 45.4068 McKenzie Palisades Water Supply Corp 2,419.47 73-6727 Water District 68 683,940.80 60-6046 Monroe Rural Fire Protection District 11,813.75 45-4068 McKenzie Palisades Water Supply<	60-6030	Lane County Fire District #1	621.58
45-4165 Lincoln County School District 165 0.21 45-4170 Linn-Benton-Lincoln ESD 11,137,57 60-6042 Lorane Rural Fire Protection District 40,782,69 60-6044 Lowell Rural Fire Protection District 182,153,68 60-6087 Lowell RFPD - GAP Bond 0.05 57-0000 Manufactured Structure Ombudsman Fee 17,887,71 60-6060 Mapleton Fire Department 34,542,35 45-4032 Mapleton School District 32 320,035,30 67-6725 Marcola Water District 4,550,45 60-6072 McKenzie Fire & Rescue 555,063,64 62-6072 McKenzie Palisades Water Supply Corp 2,419,47 73-6727 Water District Bond Retirement - 45-4068 McKenzie School District 68 683,940,80 60-6045 Mohawk Valley Rural Fire Protection District 297,345,56 60-6046 Monroe School District 1J 35,926,66 64-0000 Noti Lighting 141,72 45-4076 Oakridge School District 76 580,544,78 55-0001 Oregon Dept. of	69-6950	Lane Library District	160,347.18
45-4170 Linn-Benton-Lincoln ESD 11,137.57 60-6042 Lorane Rural Fire Protection District 40,782.69 60-6044 Lowell Rural Fire Protection District 182,153.68 60-6087 Lowell RFPD - GAP Bond 0.05 57-0000 Manufactured Structure Ombudsman Fee 17,887.71 60-6060 Mapleton Fire Department 34,542.35 45-4032 Mapleton School District 32 320,035.30 67-6725 Marcola Water District 4,550.45 60-6072 McKenzie Fire & Rescue 55,063.64 62-6072 McKenzie Palisades Water Supply Corp 2,419.47 73-6727 Water District Bond Retirement - 45-4068 McKenzie School District 68 683,940.80 60-6045 Mohawk Valley Rural Fire Protection District 11,813.75 45-4102 Monroe School District IJ 35,926.66 64-0000 Noti Lighting 141.72 45-4076 Oakridge School District 76 580,544.78 55-0000 Oregon Dept. of Forestry 18,048.03 55-0001 Oregon Dept. of Forestr	45-4143	•	92,838.89
60-6042 Lorane Rural Fire Protection District 40,782.69 60-6044 Lowell Rural Fire Protection District 182,153.68 60-6087 Lowell RFPD - GAP Bond 0.05 57-0000 Manufactured Structure Ombudsman Fee 17,887.71 60-6060 Mapleton Fire Department 34,542.35 45-4032 Mapleton School District 32 320,035.30 67-6725 Marcola Water District 4,550.45 60-6072 McKenzie Fire & Rescue 555,063.64 62-6072 McKenzie RFPD - Bond 0.16 67-6727 McKenzie Palisades Water Supply Corp 2,419.47 73-6727 Water District Bond Retirement - 45-4068 McKenzie School District 68 683,940.80 60-6045 Mohawk Valley Rural Fire Protection District 297,345.56 60-6046 Monroe Rural Fire Protection District 11,813.75 45-402 Monroe School District IJ 35,926.66 64-0000 Noti Lighting 141.72 45-4076 Oakridge School District 76 580,544.78 55-0002 Oregon Dept. of F	45-4165	Lincoln County School District 165	0.21
60-6044 Lowell Rural Fire Protection District 182,153,68 60-6087 Lowell RFPD - GAP Bond 0.05 57-0000 Manufactured Structure Ombudsman Fee 17,887,71 60-6060 Mapleton Fire Department 34,542,35 45-4032 Mapleton School District 32 320,035,30 67-6725 Marcola Water District 4,550,45 60-6072 McKenzie Fire & Rescue 555,063,64 62-6072 McKenzie FPD - Bond 0.16 67-6727 McKenzie Palisades Water Supply Corp 2,419,47 73-6727 Water District Bord Retirement - 45-4068 McKenzie School District 68 683,940,80 60-6045 Mohawk Valley Rural Fire Protection District 297,345,56 60-6046 Monroe Rural Fire Protection District 11,813,75 45-402 Monroe School District 1J 35,926,66 64-0000 Noti Lighting 141,72 45-4076 Oakridge School District 76 580,544,78 55-0002 Oregon Dept. of Forestry 18,048,45 55-0002 Oregon Dept. of Forestry	45-4170	Linn-Benton-Lincoln ESD	11,137.57
60-6087 Lowell RFPD - GAP Bond 0.05 57-0000 Manufactured Structure Ombudsman Fee 17,887.71 60-6060 Mapleton Fire Department 34,542.35 45-4032 Mapleton School District 32 320,035.30 67-6725 Marcola Water District 4,550.45 60-6072 McKenzie Fire & Rescue 555,063.64 62-6072 McKenzie RFPD - Bond 0.16 67-6727 McKenzie Palisades Water Supply Corp 2,419.47 73-6727 Water District Bond Retirement - 45-4068 McKenzie School District 68 683,940.80 60-6045 Mohawk Valley Rural Fire Protection District 297,345.56 60-6046 Monroe Rural Fire Protection District 11,813.75 45-4102 Monroe School District 1J 35,926.66 64-0000 Noti Lighting 141.72 45-4076 Oakridge School District 76 580,544.78 55-0001 Oregon Dept. of Forestry 18,048.45 55-0002 Oregon Dept. of Forestry 18,048.45 55-0003 Oregon Dept. of Forestry 2	60-6042	Lorane Rural Fire Protection District	40,782.69
57-0000 Manufactured Structure Ombudsman Fee 17,887.71 60-6060 Mapleton Fire Department 34,542.35 45-4032 Mapleton School District 32 320,035.30 67-6725 Marcola Water District 4,550.45 60-6072 McKenzie Fire & Rescue 555,063.64 62-6072 McKenzie RFPD - Bond 0.16 67-6727 McKenzie Palisades Water Supply Corp 2,419.47 73-6727 Water District Bond Retirement - 45-4068 McKenzie School District 68 683,940.80 60-6045 Mohawk Valley Rural Fire Protection District 297,345.56 60-6046 Monroe Rural Fire Protection District 11,813.75 45-4102 Monroe School District 1J 35,926.66 64-0000 Noti Lighting 141.72 45-4076 Oakridge School District 76 580,544.78 55-0000 Oregon Dept. of Forestry 108,088.03 55-0001 Oregon Dept. of Forestry 118,048.45 55-0002 Oregon Dept. of Forestry 209,601.20 45-4001 Pleasant Hill School District 1 </td <td>60-6044</td> <td>Lowell Rural Fire Protection District</td> <td>182,153.68</td>	60-6044	Lowell Rural Fire Protection District	182,153.68
60-6060 Mapleton Fire Department 34,542.35 45-4032 Mapleton School District 32 320,035.30 67-6725 Marcola Water District 4,550.45 60-6072 McKenzie Fire & Rescue 555,063.64 62-6072 McKenzie FFPD - Bond 0.16 67-6727 McKenzie Palisades Water Supply Corp 2,419.47 73-6727 Water District Bond Retirement - 45-4068 McKenzie School District 68 683,940.80 60-6045 Mohawk Valley Rural Fire Protection District 297,345.56 60-6046 Monroe Rural Fire Protection District 11,813.75 45-4102 Monroe School District IJ 35,926.66 64-0000 Noti Lighting 141.72 45-4076 Oakridge School District 76 580,544.78 55-0000 Oregon Dept. of Forestry 108,088.03 55-0001 Oregon Dept. of Forestry 130,797.42 55-0002 Oregon Dept. of Forestry 209,601.20 45-4001 Pleasant Hill School District 1 1,634,096.13 75-0000 Port of Siuslaw 12	60-6087	Lowell RFPD - GAP Bond	0.05
45-4032 Mapleton School District 32 320,035.30 67-6725 Marcola Water District 4,550.45 60-6072 McKenzie Fire & Rescue 555,063.64 62-6072 McKenzie RFPD - Bond 0.16 67-6727 McKenzie Palisades Water Supply Corp 2,419.47 73-6727 Water District Bond Retirement - 45-4068 McKenzie School District 68 683,940.80 60-6045 Mohawk Valley Rural Fire Protection District 297,345.56 60-6046 Monroe Rural Fire Protection District 11,813.75 45-4102 Monroe School District 1J 35,926.66 64-0000 Noti Lighting 141.72 45-4076 Oakridge School District 76 580,544.78 55-0000 Oregon Dept. of Forestry 108,088.03 55-0001 Oregon Dept. of Forestry 130,797.42 55-0002 Oregon Dept. of Forestry 158,048.45 55-0003 Oregon Dept. of Forestry 20,601.20 45-4001 Pleasant Hill School District 1 1,634.096.13 75-0000 Port of Siuslaw 12	57-0000	Manufactured Structure Ombudsman Fee	17,887.71
67-6725 Marcola Water District 4,550.45 60-6072 McKenzie Fire & Rescue 555,063.64 62-6072 McKenzie RFPD - Bond 0.16 67-6727 McKenzie Palisades Water Supply Corp 2,419.47 73-6727 Water District Bond Retirement - 45-4068 McKenzie School District 68 683,940.80 60-6045 Mohawk Valley Rural Fire Protection District 297,345.56 60-6046 Monroe Rural Fire Protection District 11,813.75 45-4102 Monroe School District 1J 35,926.66 64-0000 Noti Lighting 141.72 45-4076 Oakridge School District 76 580,544.78 55-0000 Oregon Dept. of Forestry 108,088.03 55-0001 Oregon Dept. of Forestry 130,797.42 55-0002 Oregon Dept. of Forestry 158,048.45 55-0003 Oregon Dept. of Forestry 209,601.20 45-4001 Pleasant Hill School District 1 1,634,096.13 75-0000 Port of Siuslaw 120,440.84 67-6735 Rainbow Water & Fire District <td< td=""><td>60-6060</td><td>Mapleton Fire Department</td><td>34,542.35</td></td<>	60-6060	Mapleton Fire Department	34,542.35
60-6072 McKenzie Fire & Rescue 555,063.64 62-6072 McKenzie RFPD - Bond 0.16 67-6727 McKenzie Palisades Water Supply Corp 2,419.47 73-6727 Water District Bond Retirement - 45-4068 McKenzie School District 68 683,940.80 60-6045 Mohawk Valley Rural Fire Protection District 297,345.56 60-6046 Monroe Rural Fire Protection District 11,813.75 45-4102 Monroe School District 1J 35,926.66 64-0000 Noti Lighting 141.72 45-4076 Oakridge School District 76 580,544.78 55-0000 Oregon Dept. of Forestry 108,088.03 55-0001 Oregon Dept. of Forestry 130,797.42 55-0002 Oregon Dept. of Forestry 130,797.42 55-0003 Oregon Dept. of Forestry 209,601.20 45-4001 Pleasant Hill School District 1 1,634,096.13 75-0000 Port of Siuslaw 120,440.84 67-6735 Rainbow Water & Fire District 553,196.74 70-7010 River Road Park & Rec District	45-4032	Mapleton School District 32	320,035.30
62-6072 McKenzie RFPD - Bond 0.16 67-6727 McKenzie Palisades Water Supply Corp 2,419.47 73-6727 Water District Bond Retirement - 45-4068 McKenzie School District 68 683,940.80 60-6045 Mohawk Valley Rural Fire Protection District 297,345.56 60-6046 Monroe Rural Fire Protection District 11,813.75 45-4102 Monroe School District 1J 35,926.66 64-0000 Noti Lighting 141.72 45-4076 Oakridge School District 76 580,544.78 55-0000 Oregon Dept. of Forestry 108,088.03 55-0001 Oregon Dept. of Forestry 108,088.03 55-0002 Oregon Dept. of Forestry 158,048.45 55-0003 Oregon Dept. of Forestry 209,601.20 45-4001 Pleasant Hill School District 1 1,634,096.13 75-0000 Port of Siuslaw 120,440.84 67-6735 Rainbow Water & Fire District 553,196.74 70-7010 River Road Park & Rec District 728,618.19 70-7011 River Road Water Control Subd	67-6725	Marcola Water District	4,550.45
67-6727 McKenzie Palisades Water Supply Corp 2,419.47 73-6727 Water District Bond Retirement - 45-4068 McKenzie School District 68 683,940.80 60-6045 Mohawk Valley Rural Fire Protection District 297,345.56 60-6046 Monroe Rural Fire Protection District 11,813.75 45-4102 Monroe School District 1J 35,926.66 64-0000 Noti Lighting 141.72 45-4076 Oakridge School District 76 580,544.78 55-0000 Oregon Dept. of Forestry 108,088.03 55-0001 Oregon Dept. of Forestry 130,797.42 55-0002 Oregon Dept. of Forestry 158,048.45 55-0003 Oregon Dept. of Forestry 209,601.20 45-4001 Pleasant Hill School District 1 1,634,096.13 75-0000 Port of Siuslaw 120,440.84 67-6735 Rainbow Water & Fire District 553,196.74 70-7010 River Road Park & Rec District 728,618.19 70-7011 River Road Park & Rec GAP Bond 0.05 68-6845 River Road Water Co	60-6072	McKenzie Fire & Rescue	555,063.64
73-6727 Water District Bond Retirement - 45-4068 McKenzie School District 68 683,940.80 60-6045 Mohawk Valley Rural Fire Protection District 297,345.56 60-6046 Monroe Rural Fire Protection District 11,813.75 45-4102 Monroe School District 1J 35,926.66 64-0000 Noti Lighting 141.72 45-4076 Oakridge School District 76 580,544.78 55-0000 Oregon Dept. of Forestry 108,088.03 55-0001 Oregon Dept. of Forestry 130,797.42 55-0002 Oregon Dept. of Forestry 158,048.45 55-0003 Oregon Dept. of Forestry 209,601.20 45-4001 Pleasant Hill School District 1 1,634,096.13 75-0000 Port of Siuslaw 120,440.84 67-6735 Rainbow Water & Fire District 553,196.74 70-7010 River Road Park & Rec District 728,618.19 70-7011 River Road Park & Rec GAP Bond 0.05 68-6845 River Road Water Control Subdistrict 1 5,022.14	62-6072	McKenzie RFPD - Bond	0.16
45-4068 McKenzie School District 68 683,940.80 60-6045 Mohawk Valley Rural Fire Protection District 297,345.56 60-6046 Monroe Rural Fire Protection District 11,813.75 45-4102 Monroe School District 1J 35,926.66 64-0000 Noti Lighting 141.72 45-4076 Oakridge School District 76 580,544.78 55-0000 Oregon Dept. of Forestry 108,088.03 55-0001 Oregon Dept. of Forestry 130,797.42 55-0002 Oregon Dept. of Forestry 158,048.45 55-0003 Oregon Dept. of Forestry 209,601.20 45-4001 Pleasant Hill School District 1 1,634,096.13 75-0000 Port of Siuslaw 120,440.84 67-6735 Rainbow Water & Fire District 553,196.74 70-7010 River Road Park & Rec District 728,618.19 70-7011 River Road Water Control Subdistrict 1 5,022.14		*** *	2,419.47
60-6045 Mohawk Valley Rural Fire Protection District 297,345.56 60-6046 Monroe Rural Fire Protection District 11,813.75 45-4102 Monroe School District 1J 35,926.66 64-0000 Noti Lighting 141.72 45-4076 Oakridge School District 76 580,544.78 55-0000 Oregon Dept. of Forestry 108,088.03 55-0001 Oregon Dept. of Forestry 130,797.42 55-0002 Oregon Dept. of Forestry 158,048.45 55-0003 Oregon Dept. of Forestry 209,601.20 45-4001 Pleasant Hill School District 1 1,634,096.13 75-0000 Port of Siuslaw 120,440.84 67-6735 Rainbow Water & Fire District 553,196.74 70-7010 River Road Park & Rec District 728,618.19 70-7011 River Road Park & Rec GAP Bond 0.05 68-6845 River Road Water Control Subdistrict 1 5,022.14	73-6727	Water District Bond Retirement	-
60-6046 Monroe Rural Fire Protection District 11,813.75 45-4102 Monroe School District 1J 35,926.66 64-0000 Noti Lighting 141.72 45-4076 Oakridge School District 76 580,544.78 55-0000 Oregon Dept. of Forestry 108,088.03 55-0001 Oregon Dept. of Forestry 130,797.42 55-0002 Oregon Dept. of Forestry 158,048.45 55-0003 Oregon Dept. of Forestry 209,601.20 45-4001 Pleasant Hill School District 1 1,634,096.13 75-0000 Port of Siuslaw 120,440.84 67-6735 Rainbow Water & Fire District 553,196.74 70-7010 River Road Park & Rec District 728,618.19 70-7011 River Road Park & Rec GAP Bond 0.05 68-6845 River Road Water Control Subdistrict 1 5,022.14	45-4068	McKenzie School District 68	683,940.80
45-4102 Monroe School District 1J 35,926.66 64-0000 Noti Lighting 141.72 45-4076 Oakridge School District 76 580,544.78 55-0000 Oregon Dept. of Forestry 108,088.03 55-0001 Oregon Dept. of Forestry 130,797.42 55-0002 Oregon Dept. of Forestry 158,048.45 55-0003 Oregon Dept. of Forestry 209,601.20 45-4001 Pleasant Hill School District 1 1,634,096.13 75-0000 Port of Siuslaw 120,440.84 67-6735 Rainbow Water & Fire District 553,196.74 70-7010 River Road Park & Rec District 728,618.19 70-7011 River Road Park & Rec GAP Bond 0.05 68-6845 River Road Water Control Subdistrict 1 5,022.14	60-6045	Mohawk Valley Rural Fire Protection District	297,345.56
64-0000 Noti Lighting 141.72 45-4076 Oakridge School District 76 580,544.78 55-0000 Oregon Dept. of Forestry 108,088.03 55-0001 Oregon Dept. of Forestry 130,797.42 55-0002 Oregon Dept. of Forestry 158,048.45 55-0003 Oregon Dept. of Forestry 209,601.20 45-4001 Pleasant Hill School District 1 1,634,096.13 75-0000 Port of Siuslaw 120,440.84 67-6735 Rainbow Water & Fire District 553,196.74 70-7010 River Road Park & Rec District 728,618.19 70-7011 River Road Park & Rec GAP Bond 0.05 68-6845 River Road Water Control Subdistrict 1 5,022.14	60-6046	Monroe Rural Fire Protection District	11,813.75
45-4076 Oakridge School District 76 580,544.78 55-0000 Oregon Dept. of Forestry 108,088.03 55-0001 Oregon Dept. of Forestry 130,797.42 55-0002 Oregon Dept. of Forestry 158,048.45 55-0003 Oregon Dept. of Forestry 209,601.20 45-4001 Pleasant Hill School District 1 1,634,096.13 75-0000 Port of Siuslaw 120,440.84 67-6735 Rainbow Water & Fire District 553,196.74 70-7010 River Road Park & Rec District 728,618.19 70-7011 River Road Park & Rec GAP Bond 0.05 68-6845 River Road Water Control Subdistrict 1 5,022.14	45-4102	Monroe School District 1J	35,926.66
55-0000 Oregon Dept. of Forestry 108,088.03 55-0001 Oregon Dept. of Forestry 130,797.42 55-0002 Oregon Dept. of Forestry 158,048.45 55-0003 Oregon Dept. of Forestry 209,601.20 45-4001 Pleasant Hill School District 1 1,634,096.13 75-0000 Port of Siuslaw 120,440.84 67-6735 Rainbow Water & Fire District 553,196.74 70-7010 River Road Park & Rec District 728,618.19 70-7011 River Road Park & Rec GAP Bond 0.05 68-6845 River Road Water Control Subdistrict 1 5,022.14	64-0000	Noti Lighting	141.72
55-0001 Oregon Dept. of Forestry 130,797.42 55-0002 Oregon Dept. of Forestry 158,048.45 55-0003 Oregon Dept. of Forestry 209,601.20 45-4001 Pleasant Hill School District 1 1,634,096.13 75-0000 Port of Siuslaw 120,440.84 67-6735 Rainbow Water & Fire District 553,196.74 70-7010 River Road Park & Rec District 728,618.19 70-7011 River Road Park & Rec GAP Bond 0.05 68-6845 River Road Water Control Subdistrict 1 5,022.14	45-4076	Oakridge School District 76	580,544.78
55-0002 Oregon Dept. of Forestry 158,048.45 55-0003 Oregon Dept. of Forestry 209,601.20 45-4001 Pleasant Hill School District 1 1,634,096.13 75-0000 Port of Siuslaw 120,440.84 67-6735 Rainbow Water & Fire District 553,196.74 70-7010 River Road Park & Rec District 728,618.19 70-7011 River Road Park & Rec GAP Bond 0.05 68-6845 River Road Water Control Subdistrict 1 5,022.14	55-0000	Oregon Dept. of Forestry	108,088.03
55-0003 Oregon Dept. of Forestry 209,601.20 45-4001 Pleasant Hill School District 1 1,634,096.13 75-0000 Port of Siuslaw 120,440.84 67-6735 Rainbow Water & Fire District 553,196.74 70-7010 River Road Park & Rec District 728,618.19 70-7011 River Road Park & Rec GAP Bond 0.05 68-6845 River Road Water Control Subdistrict 1 5,022.14		<u> </u>	
45-4001 Pleasant Hill School District 1 1,634,096.13 75-0000 Port of Siuslaw 120,440.84 67-6735 Rainbow Water & Fire District 553,196.74 70-7010 River Road Park & Rec District 728,618.19 70-7011 River Road Park & Rec GAP Bond 0.05 68-6845 River Road Water Control Subdistrict 1 5,022.14			·
75-0000 Port of Siuslaw 120,440.84 67-6735 Rainbow Water & Fire District 553,196.74 70-7010 River Road Park & Rec District 728,618.19 70-7011 River Road Park & Rec GAP Bond 0.05 68-6845 River Road Water Control Subdistrict 1 5,022.14	55-0003	Oregon Dept. of Forestry	209,601.20
67-6735 Rainbow Water & Fire District 553,196.74 70-7010 River Road Park & Rec District 728,618.19 70-7011 River Road Park & Rec GAP Bond 0.05 68-6845 River Road Water Control Subdistrict 1 5,022.14	45-4001	Pleasant Hill School District 1	1,634,096.13
70-7010 River Road Park & Rec District 728,618.19 70-7011 River Road Park & Rec GAP Bond 0.05 68-6845 River Road Water Control Subdistrict 1 5,022.14	75-0000	Port of Siuslaw	120,440.84
70-7011 River Road Park & Rec GAP Bond 0.05 68-6845 River Road Water Control Subdistrict 1 5,022.14	67-6735	Rainbow Water & Fire District	553,196.74
68-6845 River Road Water Control Subdistrict 1 5,022.14	70-7010	River Road Park & Rec District	728,618.19
	70-7011	River Road Park & Rec GAP Bond	0.05
67-6740 River Road Water District 380,404.95	68-6845	River Road Water Control Subdistrict 1	5,022.14
	67-6740	River Road Water District	380,404.95



Fund-Code	<u>District Name</u>	Tax Distribution
60-6052	Santa Clara Rural Fire Protection District	398,707.55
67-6900	Shangri La Water District	20,360.04
69-6975	Siuslaw Public Library District	370,264.06
60-6056	Siuslaw Rural Fire Protection District	739,536.78
45-4097	Siuslaw School District 97J	3,807,883.09
60-6065 60-6064 60-6012	South Lane Co. Fire & Rescue South Lane Co. Fire Protection District South Lane Co. Fire & Rescue(Creswell RFPD)	1,363,498.12 1.88 0.83
45-4045	South Lane School District 45J	3,720,315.84
45-4019	Springfield School District 19	12,487,573.79
60-6068	Swisshome Deadwood Rural Fire Protection District	22,424.20
60-6075	Upper McKenzie Rural Fire Protection District	89,350.41
50-5043	Urban Renewal-City of Florence	195,619.71
50-5061	Veneta Urban Renewal Agency	273,523.41
65-0000	Western Lane Ambulance District	580,567.17
60-6080	Willakenzie Rural Fire Protection District	217,115.10
70-7020 70-7021	Willamalane Park & Rec District Willamalane Park & Rec District - GAP Bond	4,307,497.16 0.15
60-6084	Zumwalt Rural Fire Protection District	121,926.45

Total 202,909,448.20

July Timber Revenue Adjustment

June - August Taxes (Including Comcast Refund)

Total Scheduled Tax Distribution (Report Total):



District	Fund	Account	Description	Year	Period Revenue
LANE C	OUNTY				
	24-1789	LANE COUNTY			
		24-1789-27101	Revenue	2018	\$15,860,390.83
				2017	\$12,310.82
				2016	\$3,930.20
				2015	\$4,274.79
				2014	\$33.64
				2013	\$41.04
				2005	\$0.01
				2004	\$20.66
				1998	\$11.50
				1991	\$18.91
		24-1789-27102	Interest Revenue	2017	\$1,001.41
				2016	\$782.72
				2015	\$1,328.14
				2014	\$14.34
				2013	\$22.31
				2005	\$0.02
				2004	\$31.93
				1998	\$25.69
				1991	\$57.56
				Fund Total:	\$15,884,296.52
	24-1900	LATE FILING PENALTIES			
		24-1900-27101	Revenue	2018	\$128,545.14
				2017	\$87.43
				2016	\$29.39
				2015	\$29.59
				2014	\$0.24
				2013	\$0.29
				2004	\$0.15
		24-1900-27102	Interest Revenue	2017	\$7.12
				2016	\$5.86
				2015	\$9.19
				2014	\$0.10
				2013	\$0.16
				2004	\$0.24
				Fund Total:	\$128,714.90
	242-576	6015 LANE COUNTY EXT SVC LOCA	L OPTION		
		242-5766015-27101	Revenue	2018	\$187,539.32
				2017	\$145.85
				2016	\$46.48
		242-5766015-27102	Interest Revenue	2017	\$11.87
				2016	\$9.26
				Fund Total:	\$187,752.78
	290-170	6 LANE COUNTY LOCAL OPTION			
		290-1706-27101	Revenue	2018	\$6,438,858.94
				2017	\$3,694.67
				2016	\$1,177.58
				2015	\$1,843.48
				2014	\$14.45
				2013	\$17.45



District	Fund	Account	Description	Year	Period Revenue
		290-1706-27102	Interest Revenue	2017	\$300.54
				2016	\$234.52
				2015	\$572.76
				2014	\$6.16
				2013	\$9.50
				Fund Total:	\$6,446,730.05
	36-1706	LANE COUNTY - BOND			
		36-1706-27101	Revenue	2014	\$2.77
				2013	\$3.48
				2004	\$2.12
				1998	\$1.76
				1991	\$1.80
		36-1706-27102	Interest Revenue	2014	\$1.18
				2013	\$1.89
				2004	\$3.27
				1998	\$3.94
				1991	\$5.49
				Fund Total:	\$27.70
				District Total:	\$22,647,521.95





Fund Revenue Distribution For Period

From 11-08-2018 To 11-14-2018 District Fund Year **Period Revenue** Account Description **LANE COUNTY - MISCELLANEOUS REVENUE** 01-9000 PREPAYMENTS 01-9000-27101-011 Prepay Suspense 2018 \$12,301.73 01-9000-27101-032 **Prepay Forest** 2018 \$2,022.11 01-9000-27101-033 Prepay Clerical Error 2018 \$9,909.99 **Fund Total:** \$24,233.83 1001 **REFUNDS & OVER/SHORT** 01-0000-11002 Over and Short 2018 \$146.97 01-0000-27105 Refund 2018 \$870,130.28 **Fund Total:** \$870,277.25 24-0000 LC - REVENUE 24-0000-27101 Revenue 2017 \$120.00 2016 \$26.85 2015 \$20.00 2014 \$20.00 2013 \$20.00 2005 \$15.00 2004 \$7.58 24-2710450-46652 Warrant Recording Fee Revenue 2017 \$192.00 2016 \$42.96 2015 \$32.00 2014 \$32.00 2013 \$32.00 24-2710460-46652 **HCSD** Recording Fee Revenue 2016 \$28.19 2015 \$21.00 2014 \$21.00 2013 \$21.00 **Fund Total:** \$651.58 24-0109 LC - MISC FEES 24-0109-44450-020 Public Information(PTM) 2018 \$11.75 24-0109-46684-020 AT Application Fee 2018 \$350.00 24-0109-48985-040 Bank Return Item Fee 2018 \$105.00 2008 \$35.00

\$501.75

\$895,664.41

Fund Total:

District Total:



Run: 11/20/2018 11:05:26 AM

LANE COUNTY

District	Fund	Account	Description	Year	Period Revenue
STATE C	OF OREG	ON			
	56-0000	CAFR INTEREST TIER 1			
		56-0000-27102	Interest Revenue	2017	\$5,088.28
				2016	\$3,980.92
				2015	\$6,722.69
				2014	\$73.32
				2013	\$113.32
				2005	\$0.14
				2004	\$159.15
				1998	\$118.78
				1991	\$483.22
				Fund Total:	\$16,739.82
	56-0001	CAFR INTEREST TIER 2			
		56-0001-27102	Interest Revenue	2017	\$1,819.35
				2016	\$1,430.22
				2015	\$2,403.06
				2014	\$26.20
				2013	\$40.92
				2005	\$0.03
				2004	\$59.69
				1998	\$42.12
				1991	\$122.45
				Fund Total:	\$5,944.04
				District Total:	\$22,683.86



District	Fund	Account	Description	Year	Period Revenue
CITY OF	COBUR	G			
	50-5005	CITY OF COBURG			
		50-5005-27101	Revenue	2018	\$268,225.57
				2017	\$197.69
				2016	\$63.13
				2015	\$67.58
				2014	\$0.44
				2013	\$0.56
				2004	\$0.36
				1998	\$0.15
				1991	\$0.26
		50-5005-27102	Interest Revenue	2017	\$10.42
				2016	\$8.15
				2015	\$13.59
				2014	\$0.12
				2013	\$0.19
				2004	\$0.36
				1998	\$0.22
				1991	\$0.52
				Fund Total:	\$268,589.31
				District Total:	\$268,589.31



Run: 11/20/2018 11:05:26 AM

LANE COUNTY

District	Fund	Account	Description	Year	Period Revenue
CITY OF	COTTAC	SE GROVE			
	50-5010	CITY OF COTTAGE GROVE			
		50-5010-27101	Revenue	2018	\$1,785,372.69
				2017	\$1,385.44
				2016	\$445.61
				2015	\$484.93
				2014	\$3.84
				2013	\$4.68
				2004	\$2.08
				1998	\$1.44
				1991	\$2.68
		50-5010-27102	Interest Revenue	2017	\$73.04
				2016	\$57.52
				2015	\$97.65
				2014	\$1.06
				2013	\$1.65
				2004	\$2.09
				1998	\$2.09
				1991	\$5.29
				Fund Total:	\$1,787,943.78
				District Total:	\$1,787,943.78



District	Fund	Account	Description	Year	Period Revenue
CITY OF	CRESW	ELL			
	50-5015	CITY OF CRESWELL			
		50-5015-27101	Revenue	2018	\$385,169.89
				2017	\$294.44
				2016	\$93.93
				2015	\$101.46
				2014	\$0.80
				2013	\$0.98
				2004	\$0.37
				1998	\$0.15
				1991	\$0.28
		50-5015-27102	Interest Revenue	2017	\$15.52
				2016	\$12.12
				2015	\$20.44
				2014	\$0.22
				2013	\$0.35
				2004	\$0.37
				1998	\$0.21
				1991	\$0.55
				Fund Total:	\$385,712.08
				District Total:	\$385,712.08



Run: 11/20/2018 11:05:26 AM

LANE COUNTY

District	Fund	Account	Description	Year	Period Revenue
CITY OF	EUGENE				
	50-5030	CITY OF EUGENE			
		50-5030-27101	Revenue	2018	\$46,964,956.17
				2017	\$35,580.55
				2016	\$11,408.91
				2015	\$12,334.83
				2014	\$96.19
				2013	\$118.21
				2005	\$0.08
				2004	\$67.54
				1998	\$29.04
				1991	\$62.89
		50-5030-27102	Interest Revenue	2017	\$1,875.75
				2016	\$1,472.56
				2015	\$2,483.68
				2014	\$26.59
				2013	\$41.63
				2005	\$0.04
				2004	\$67.60
				1998	\$42.02
				1991	\$124.05
				Fund Total:	\$47,030,788.33
				District Total:	\$47,030,788.33



District	Fund	Account	Description	Year	Period Revenue
CITY OF	FLOREN	NCE			
	50-5035	CITY OF FLORENCE			
		50-5035-27101	Revenue	2018	\$1,040,017.14
				2017	\$814.49
				2016	\$262.40
				2015	\$287.65
				2014	\$2.40
				2013	\$3.11
				2004	\$1.54
				1998	\$0.98
				1991	\$1.64
		50-5035-27102	Interest Revenue	2017	\$42.94
				2016	\$33.87
				2015	\$57.92
				2014	\$0.67
				2013	\$1.10
				2004	\$1.55
				1998	\$1.42
				1991	\$3.24
				Fund Total:	\$1,041,534.06
				District Total:	\$1,041,534.06



District	Fund	Account	Description	Year	Period Revenue
CITY OF	JUNCTI	ON CITY			
	50-5040	CITY OF JUNCTION CITY			
		50-5040-27101	Revenue	2018	\$1,015,772.51
				2017	\$767.68
				2016	\$243.53
				2015	\$263.46
				2014	\$2.06
				2013	\$2.49
				2004	\$1.11
				1998	\$0.60
				1991	\$1.35
		50-5040-27102	Interest Revenue	2017	\$40.47
				2016	\$31.43
				2015	\$53.06
				2014	\$0.57
				2013	\$0.88
				2004	\$1.11
				1998	\$0.87
				1991	\$2.67
				Fund Total:	\$1,017,185.85
				District Total:	\$1,017,185.85



District	Fund	Account	Description	Year	Period Revenue
CITY OF	LOWEL	L			
	50-5045	CITY OF LOWELL			
		50-5045-27101	Revenue	2018	\$54,922.58
				2017	\$43.07
				2016	\$13.85
				2015	\$15.05
				2014	\$0.12
				2013	\$0.14
				2004	\$0.06
				1998	\$0.04
				1991	\$0.08
		50-5045-27102	Interest Revenue	2017	\$2.26
				2016	\$1.79
				2015	\$3.04
				2014	\$0.03
				2013	\$0.05
				2004	\$0.06
				1998	\$0.05
				1991	\$0.15
				Fund Total:	\$55,002.42
				District Total:	\$55,002.42



Fund Revenue Distribution For Period From 11-08-2018 To 11-14-2018

District	Fund	Account	Description	Year	Period Revenue
CITY OF	OAKRID	GE			
	50-5050	CITY OF OAKRIDGE			
		50-5050-27101	Revenue	2018	\$400,721.09
				2017	\$312.56
				2016	\$100.09
				2015	\$109.16
				2014	\$0.93
				2013	\$1.15
				2004	\$0.60
				1998	\$0.40
				1991	\$0.78
		50-5050-27102	Interest Revenue	2017	\$16.47
				2016	\$12.91
				2015	\$21.98
				2014	\$0.26
				2013	\$0.41
				2004	\$0.60
				1998	\$0.58
				1991	\$1.54
				Fund Total:	\$401,301.51
				District Total:	\$401,301.51

Run: 11/20/2018 11:05:26 AM



Fund Revenue Distribution For Period From 11-08-2018 To 11-14-2018

District	Fund	Account	Description	Year	Period Revenue
CITY OF	SPRING	FIELD			
	50-5055	CITY OF SPRINGFIELD			
		50-5055-27101	Revenue	2018	\$11,972,273.47
				2017	\$9,168.78
				2016	\$2,991.75
				2015	\$3,239.93
				2014	\$27.43
				2013	\$33.16
				2005	\$0.01
				2004	\$13.90
				1998	\$6.82
				1991	\$14.75
		50-5055-27102	Interest Revenue	2017	\$483.36
				2016	\$386.14
				2015	\$652.39
				2014	\$7.58
				2013	\$11.69
				2005	\$0.01
				2004	\$13.92
				1998	\$9.87
				1991	\$29.10
				Fund Total:	\$11,989,364.06
				District Total:	\$11,989,364.06

Run: 11/20/2018 11:05:26 AM



District	Fund	Account	Description	Year	Period Revenue
CITY OF	VENETA	A .			
	50-5060	CITY OF VENETA			
		50-5060-27101	Revenue	2018	\$610,505.93
				2017	\$482.09
				2016	\$150.93
				2015	\$164.37
				2014	\$1.29
				2013	\$1.55
				2004	\$0.59
				1998	\$0.30
				1991	\$0.60
		50-5060-27102	Interest Revenue	2017	\$25.41
				2016	\$19.48
				2015	\$33.09
				2014	\$0.36
				2013	\$0.54
				2004	\$0.59
				1998	\$0.44
				1991	\$1.19
				Fund Total:	\$611,388.75
				District Total:	\$611,388.75



District	Fund	Account	Description	Year	Period Revenue
CITY OF	WESTFI	R			
	50-5065	CITY OF WESTFIR			
		50-5065-27101	Revenue	2018	\$48,545.47
				2017	\$38.32
				2016	\$12.87
				2015	\$14.13
				2014	\$0.11
				2013	\$0.13
				2004	\$0.07
				1998	\$0.04
				1991	\$0.06
		50-5065-27102	Interest Revenue	2017	\$2.02
				2016	\$1.66
				2015	\$2.85
				2014	\$0.03
				2013	\$0.05
				2004	\$0.07
				1998	\$0.05
				1991	\$0.13
				Fund Total:	\$48,618.06
				District Total:	\$48,618.06



Fund Revenue Distribution For Period

From 11-08-2018 To 11-14-2018

District Fund	Account	Description	Year	Period Revenue			
DO NOT USE - S	DO NOT USE - SEE CIFLO						
50-504	2 CITY OF FLORENCE - LOCAL OPTIO	N					
	50-5042-27101	Revenue	1998	\$0.07			
	50-5042-27102	Interest Revenue	1998	\$0.10			
			Fund Total:	\$0.17			
		Dis	strict Total:	\$0.17			



Fund Revenue Distribution For Period

From 11-08-2018 To 11-14-2018

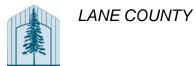
District Fund Account	Description	Year	Period Revenue
EUG TAX 13			
50-5036 EUG TAX 13			
50-5036-27101	Revenue	1991	\$0.02
50-5036-27102	Interest Revenue	1991	\$0.04
		Fund Total:	\$0.06
		District Total:	\$0.06



Distric	Fund	Account	Description	Year	Period Revenue
EUGEN	IE 10				
	50-5037	7 EUGENE 10 - GENERAL FUND			
		50-5037-27101	Revenue	1998	\$0.01
				1991	\$0.01
		50-5037-27102	Interest Revenue	1998	\$0.01
				1991	\$0.01
				Fund Total:	\$0.04
				District Total:	\$0.04



District	Fund	Account	Description	Year	Period Revenue
BAILEY	SPENCE	R RURAL FIRE PROTECTION DIS			
	60-6004	BAILEY SPENCER RFPD			
		60-6004-27101	Revenue	2018	\$53,235.76
				2017	\$41.09
				2016	\$13.01
				2015	\$13.95
				2014	\$0.11
				2013	\$0.13
				2004	\$0.07
				1998	\$0.04
				1991	\$0.08
		60-6004-27102	Interest Revenue	2017	\$2.17
				2016	\$1.67
				2015	\$2.81
				2014	\$0.03
				2013	\$0.05
				2004	\$0.07
				1998	\$0.06
				1991	\$0.16
				Fund Total:	\$53,311.26
				District Total:	\$53,311.26



Fund Revenue Distribution For Period From 11-08-2018 To 11-14-2018

District	Fund	Account	Description	Year	Period Revenue
COBURG	G RURAL	FIRE PROTECTION DISTRICT			
	60-6008	COBURG RFPD			
		60-6008-27101	Revenue	2018	\$240,469.29
				2017	\$155.58
				2016	\$49.45
				2015	\$53.46
				2014	\$0.41
				2013	\$0.48
				2004	\$0.27
				1998	\$0.14
				1991	\$0.13
		60-6008-27102	Interest Revenue	2017	\$8.20
				2016	\$6.37
				2015	\$10.78
				2014	\$0.11
				2013	\$0.17
				2004	\$0.26
				1998	\$0.20
				1991	\$0.26
				Fund Total:	\$240,755.56
	62-6008	COBURG RFPD - BOND			
		62-6008-27101	Revenue	2017	\$19.86
				2016	\$5.63
				2015	\$6.25
				2014	\$0.06
				2013	\$0.08
				2004	\$0.09
				1998	\$0.01
				1991	\$0.03
		62-6008-27102	Interest Revenue	2017	\$1.04
				2016	\$0.74
				2015	\$1.26
				2014	\$0.02
				2013	\$0.02
				2004	\$0.09
				1998	\$0.02
				1991	\$0.06
				Fund Total:	\$35.26
				District Total:	\$240,790.82

Run: 11/20/2018 11:05:26 AM



District Fund	Account	Description	Year	Period Revenue
CRESWELL RUF	RAL FIRE PROTECTION DISTRICT			
60-601	2 CRESWELL RFPD			
	60-6012-27101	Revenue	1998	\$0.16
			1991	\$0.15
	60-6012-27102	Interest Revenue	1998	\$0.22
			1991	\$0.30
			Fund Total:	\$0.83
			District Total:	\$0.83



District	Fund	Account	Description	Year	Period Revenue
DEXTER	RURAL	FIRE PROTECTION DISTRICT			
	60-6020	DEXTER RFPD			
		60-6020-27101	Revenue	2018	\$133,064.65
				2017	\$105.51
				2016	\$33.50
				2015	\$36.51
				2014	\$0.28
				2013	\$0.35
				2004	\$0.15
				1998	\$0.08
				1991	\$0.11
		60-6020-27102	Interest Revenue	2017	\$5.57
				2016	\$4.33
				2015	\$7.35
				2014	\$0.08
				2013	\$0.12
				2004	\$0.15
				1998	\$0.12
				1991	\$0.21
				Fund Total:	\$133,259.07
				District Total:	\$133,259.07



District Fund	Account	Description	Year	Period Revenue				
DO NOT USE - S	DO NOT USE - SEE FDLAKRFPD							
60-608	6 LAKE CREEK RFPD - GAP BOND							
	60-6086-27101	Revenue	1998	\$0.01				
	60-6086-27102	Interest Revenue	1998	\$0.02				
			Fund Total:	\$0.03				
		D	istrict Total:	\$0.03				



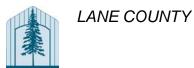
District Fund	Account	Description	Year	Period Revenue
DO NOT USE - S	EE FDLOWRFPD			
60-608	7 LOWELL RFPD - GAP BOND			
	60-6087-27101	Revenue	1998	\$0.02
	60-6087-27102	Interest Revenue	1998	\$0.03
			Fund Total:	\$0.05
			District Total:	\$0.05



Fund Revenue Distribution For Period From 11-08-2018 To 11-14-2018

District	Fund	Account	Description	Year	Period Revenue
EUGENE	E RURAL	FIRE PROTECTION DISTRICT 1			
	60-6028	EUGENE RFPD 1			
		60-6028-27101	Revenue	2018	\$145,754.96
				2017	\$112.45
				2016	\$36.04
				2015	\$39.07
				2014	\$0.30
				2013	\$0.33
				2004	\$0.12
				1998	\$0.10
				1991	\$0.13
		60-6028-27102	Interest Revenue	2017	\$5.93
				2016	\$4.65
				2015	\$7.87
				2014	\$0.08
				2013	\$0.12
				2004	\$0.13
				1998	\$0.15
				1991	\$0.25
				Fund Total:	\$145,962.68
				District Total:	\$145,962.68

Run: 11/20/2018 11:05:26 AM



Fund Revenue Distribution For Period

From 11-08-2018 To 11-14-2018

District	Fund	Account	Description	Year	Period Revenue
GOSHE	N RURAL	FIRE PROTECTION DISTRICT			
	60-6032	GOSHEN RFPD			
		60-6032-27101	Revenue	2018	\$253,849.98
				2017	\$198.81
				2016	\$64.43
				2015	\$69.64
				2014	\$0.55
				2013	\$0.68
				2004	\$0.25
				1998	\$0.15
				1991	\$0.27
		60-6032-27102	Interest Revenue	2017	\$10.49
				2016	\$8.32
				2015	\$14.02
				2014	\$0.15
				2013	\$0.24
				2004	\$0.25
				1998	\$0.21
				1991	\$0.53
				Fund Total:	\$254,218.97
				District Total:	\$254,218.97



District	Fund	Account	Description	Year	Period Revenue
HAZELD	ELL RUF	RAL FIRE PROTECTION DISTRICT			
	60-6034	HAZELDELL RFPD			
		1	Revenue	2018	\$59,574.34
				2017	\$46.75
				2016	\$14.93
				2015	\$16.14
				2014	\$0.08
				2013	\$0.15
				2004	\$0.08
		60-6034-27102	Interest Revenue	2017	\$2.47
				2016	\$1.93
				2015	\$3.25
				2014	\$0.02
				2013	\$0.06
				2004	\$0.08
				Fund Total:	\$59,660.28
				District Total:	\$59,660.28



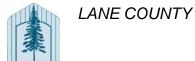
Fund Revenue Distribution For Period From 11-08-2018 To 11-14-2018

District	Fund	Account	Description	Year	Period Revenue
JUNCTI	ON CITY	RURAL FIRE PROTECTION DIST			
	60-6036	JUNCTION CITY RFPD			
		60-6036-27101	Revenue	2018	\$498,583.41
				2017	\$383.01
				2016	\$121.69
				2015	\$133.54
				2014	\$1.30
				2013	\$1.59
				2004	\$0.38
				1998	\$0.13
				1991	\$0.26
		60-6036-27102	Interest Revenue	2017	\$20.19
				2016	\$15.72
				2015	\$26.88
				2014	\$0.36
				2013	\$0.55
				2004	\$0.38
				1998	\$0.18
				1991	\$0.52
				Fund Total:	\$499,290.09
				District Total:	\$499,290.09

Run: 11/20/2018 11:05:26 AM



District	Fund	Account	Description	Year	Period Revenue
LAKE C	REEK RU	IRAL FIRE PROTECTION DIST			
	60-6039	LAKE CREEK RFPD			
		60-6039-27101	Revenue	2018	\$44,294.28
				2017	\$35.56
				2016	\$11.61
				2015	\$12.80
				2014	\$0.10
				2013	\$0.12
				2004	\$0.06
				1998	\$0.02
				1991	\$0.04
		60-6039-27102	Interest Revenue	2017	\$1.87
				2016	\$1.50
				2015	\$2.58
				2014	\$0.03
				2013	\$0.04
				2004	\$0.06
				1998	\$0.04
				1991	\$0.09
				Fund Total:	\$44,360.80
				District Total:	\$44,360.80



District	Fund	Account	Description	Year	Period Revenue
LANE FI	RE AUTH	HORITY			
	60-6030	LANE COUNTY FIRE DISTRICT #1			
		60-6030-27101	Revenue	2016	\$249.72
				2015	\$270.62
				2014	\$2.14
				2013	\$2.59
				2004	\$1.24
				1998	\$0.70
				1991	\$1.38
		60-6030-27102	Interest Revenue	2016	\$32.23
				2015	\$54.48
				2014	\$0.59
				2013	\$0.91
				2004	\$1.24
				1998	\$1.01
				1991	\$2.73
				Fund Total:	\$621.58
	60-6040	LANE FIRE AUTHORITY			
		60-6040-27101	Revenue	2018	\$1,759,097.41
				2017	\$1,376.66
				2016	\$184.92
				2015	\$198.74
				2014	\$1.46
				2013	\$1.79
				2004	\$0.90
				1998	\$0.53
				1991	\$1.12
		60-6040-27102	Interest Revenue	2017	\$72.57
				2016	\$23.86
				2015	\$40.01
				2014	\$0.40
				2013	\$0.64
				2004	\$0.91
				1998	\$0.77
				1991	\$2.21
				Fund Total:	\$1,761,004.90
				District Total:	\$1,761,626.48



District	Fund	Account	Description	Year	Period Revenue
LORANI	E RURAL	FIRE PROTECTION DISTRICT			
	60-6042	LORANE RFPD			
		60-6042-27101	Revenue	2018	\$40,720.19
				2017	\$31.77
				2016	\$11.55
				2015	\$12.71
				2014	\$0.10
				2013	\$0.12
				2004	\$0.10
				1998	\$0.05
				1991	\$0.04
		60-6042-27102	Interest Revenue	2017	\$1.67
				2016	\$1.50
				2015	\$2.56
				2014	\$0.03
				2013	\$0.05
				2004	\$0.10
				1998	\$0.07
				1991	\$0.08
				Fund Total:	\$40,782.69
				District Total:	\$40,782.69



District	Fund	Account	Description	Year	Period Revenue
LOWEL	L RURAL	FIRE PROTECTION DISTRICT			
	60-6044	LOWELL RFPD			
		60-6044-27101	Revenue	2018	\$181,892.68
				2017	\$141.99
				2016	\$45.01
				2015	\$48.33
				2014	\$0.38
				2013	\$0.46
				2004	\$0.28
				1998	\$0.10
				1991	\$0.25
		60-6044-27102	Interest Revenue	2017	\$7.49
				2016	\$5.80
				2015	\$9.73
				2014	\$0.10
				2013	\$0.16
				2004	\$0.28
				1998	\$0.14
				1991	\$0.50
				Fund Total:	\$182,153.68
				District Total:	\$182,153.68



Fund Revenue Distribution For Period From 11-08-2018 To 11-14-2018

District	Fund	Account	Description	Year	Period Revenue
MAPLET	ON FIRE	DEPARTMENT			
	60-6060	MAPLETON FIRE DISTRICT			
		60-6060-27101	Revenue	2018	\$34,468.18
				2017	\$39.92
				2016	\$13.02
				2015	\$13.95
				2014	\$0.11
				2013	\$0.13
				2004	\$0.05
				1998	\$0.03
				1991	\$0.06
		60-6060-27102	Interest Revenue	2017	\$2.11
				2016	\$1.67
				2015	\$2.81
				2014	\$0.03
				2013	\$0.05
				2004	\$0.05
				1998	\$0.05
				1991	\$0.13
				Fund Total:	\$34,542.35
				District Total:	\$34,542.35

Run: 11/20/2018 11:05:26 AM



Fund Revenue Distribution For Period From 11-08-2018 To 11-14-2018

District	Fund	Account	Description	Year	Period Revenue
MCKENZ	ZIE RUR	AL FIRE PROTECTION DISTRICT			
	60-6072	MCKENZIE RFPD			
		60-6072-27101	Revenue	2018	\$554,262.58
				2017	\$432.39
				2016	\$138.94
				2015	\$150.53
				2014	\$1.19
				2013	\$1.46
				2004	\$0.82
				1998	\$0.33
				1991	\$0.75
		60-6072-27102	Interest Revenue	2017	\$22.79
				2016	\$17.92
				2015	\$30.31
				2014	\$0.33
				2013	\$0.52
				2004	\$0.81
				1998	\$0.48
				1991	\$1.49
				Fund Total:	\$555,063.64
	62-6072	MCKENZIE RFPD - BOND			
		62-6072-27101	Revenue	1998	\$0.01
				1991	\$0.05
		62-6072-27102	Interest Revenue	1998	\$0.01
				1991	\$0.09
				Fund Total:	\$0.16
				District Total:	\$555,063.80

Run: 11/20/2018 11:05:26 AM



District	Fund	Account	Description	Year	Period Revenue
MOHAW	/K VALLE	Y RURAL FIRE PROTECTION DIST			
	60-6045	MOHAWK VALLEY RFPD			
		60-6045-27101	Revenue	2018	\$296,994.75
				2017	\$190.44
				2016	\$60.53
				2015	\$65.23
				2014	\$0.52
				2013	\$0.62
				2004	\$0.40
				1998	\$0.17
				1991	\$0.31
		60-6045-27102	Interest Revenue	2017	\$10.03
				2016	\$7.81
				2015	\$13.13
				2014	\$0.14
				2013	\$0.22
				2004	\$0.40
				1998	\$0.25
				1991	\$0.61
				Fund Total:	\$297,345.56
				District Total:	\$297,345.56



District	Fund	Account	Description	Year	Period Revenue
MONRO	E RURAL	FIRE PROTECTION DISTRIC	T 5J		
	60-6046	MONROE RFPD			
		60-6046-27101	Revenue	2018	\$11,796.40
				2017	\$9.27
				2016	\$3.02
				2015	\$3.31
				2014	\$0.03
				2013	\$0.04
				2004	\$0.02
				1998	\$0.01
				1991	\$0.01
		60-6046-27102	Interest Revenue	2017	\$0.48
				2016	\$0.40
				2015	\$0.67
				2014	\$0.01
				2013	\$0.01
				2004	\$0.02
				1998	\$0.02
				1991	\$0.03
				Fund Total:	\$11,813.75
				District Total:	\$11,813.75



District Fun	d Account	Description	Year	Period Revenue
OREGON DEI	PT. OF FORESTRY			
55-0	0000 OREGON DEPT. OF FOR	RESTRY		
	55-0000-27101	Revenue	2018	\$107,958.94
			2017	\$67.00
			2016	\$21.72
			2015	\$23.62
			2014	\$0.19
			2013	\$0.26
			2004	\$0.12
			1998	\$0.53
			1991	\$1.18
	55-0000-27102	Interest Revenue	2017	\$3.53
			2016	\$2.80
			2015	\$4.76
			2014	\$0.05
			2013	\$0.10
			2004	\$0.13
			1998	\$0.77
			1991	\$2.33
			Fund Total:	\$108,088.03
55-0				
	55-0001-27101	Revenue	2018	\$130,667.16
			2017	\$69.24
			2016	\$22.85
			2015	\$25.55
			2014	\$0.21
			2013	\$0.26
			2004	\$0.13
	55-0001-27102	Interest Revenue	2017	\$3.64
			2016	\$2.94
			2015	\$5.14
			2014	\$0.06
			2013	\$0.10
			2004	\$0.14
			Fund Total:	\$130,797.42
55-0	0002 OREGON DEPT. OF FOR		2040	Φ457.704.50
	55-0002-27101	Revenue	2018	\$157,794.56
			2017	\$138.72
			2016	\$43.87
			2015	\$47.17 \$0.39
			2014	
			2013 2004	\$0.48 \$0.26
	55-0002-27102	Interest Revenue	2004	\$0.26 \$7.31
	33-0002-27 102	interest revenue	2017	\$5.66
			2015	\$9.50
			2013	\$9.50 \$0.11
			2013	\$0.17 \$0.17
			2004	\$0.17 \$0.25
			Fund Total:	\$158,048.45
55-0	0003 OREGON DEPT. OF FOR	RESTRY		÷ .33,3 .30



LANE COUNTY

District Fund	Account	Description	Year	Period Revenue
	55-0003-27101	Revenue	2018	\$209,283.98
			2017	\$170.56
			2016	\$56.40
			2015	\$59.92
			2014	\$0.48
			2013	\$0.60
			2004	\$0.29
	55-0003-27102	Interest Revenue	2017	\$8.99
			2016	\$7.28
			2015	\$12.06
			2014	\$0.13
			2013	\$0.21
			2004	\$0.30
			Fund Total:	\$209,601.20
			District Total:	\$606.535.10



LANE COUNTY

District	Fund	Account	Description	Year	Period Revenue
PLEASA	NT HILL	RURAL FIRE PROTECTION DIST			
	60-6048	PLEASANT HILL RFPD			
		60-6048-27101	Revenue	2018	\$149,055.67
				2017	\$118.93
				2016	\$37.77
				2015	\$41.05
				2014	\$0.32
				2013	\$0.39
				2004	\$0.18
				1998	\$0.11
				1991	\$0.20
		60-6048-27102	Interest Revenue	2017	\$6.26
				2016	\$4.88
				2015	\$8.27
				2014	\$0.09
				2013	\$0.14
				2004	\$0.18
				1998	\$0.16
				1991	\$0.39
				Fund Total:	\$149,274.99
				District Total:	\$149,274.99



District	Fund	Account	Description	Year	Period Revenue
SANTA	CLARA R	URAL FIRE PROTECTION DIST			
	60-6052	SANTA CLARA RFPD			
		60-6052-27101	Revenue	2018	\$398,129.22
				2017	\$311.76
				2016	\$100.42
				2015	\$109.18
				2014	\$0.61
				2013	\$1.17
				2004	\$0.40
				1998	\$0.26
				1991	\$0.60
		60-6052-27102	Interest Revenue	2017	\$16.43
				2016	\$12.96
				2015	\$21.99
				2014	\$0.17
				2013	\$0.41
				2004	\$0.41
				1998	\$0.38
				1991	\$1.18
				Fund Total:	\$398,707.55
				District Total:	\$398,707.55



LANE COUNTY

District	Fund	Account	Description	Year	Period Revenue
SIUSLA	W VALLE	Y FIRE & RESCUE			
	60-6056	SIUSLAW VALLEY FIRE & RESCUE			
		60-6056-27101	Revenue	2018	\$738,479.50
				2017	\$571.67
				2016	\$183.93
				2015	\$200.30
				2014	\$1.59
				2013	\$1.61
				2004	\$0.61
				1998	\$0.35
				1991	\$0.30
		60-6056-27102	Interest Revenue	2017	\$30.14
				2016	\$23.73
				2015	\$40.33
				2014	\$0.44
				2013	\$0.57
				2004	\$0.62
				1998	\$0.51
				1991	\$0.58
				Fund Total:	\$739,536.78
				District Total:	\$739,536.78



LANE COUNTY

District	Fund	Account	Description	Year	Period Revenue
SOUTH	LANE CO	UNTY FIRE & RESCUE			
	60-6065	SOUTH LANE COUNTY FIRE & RESC	UE		
		60-6065-27101	Revenue	2018	\$1,361,616.06
				2017	\$1,065.67
				2016	\$340.41
				2015	\$305.43
				2014	\$2.37
				2013	\$2.90
				2004	\$0.98
		60-6065-27102	Interest Revenue	2017	\$56.19
				2016	\$43.94
				2015	\$61.50
				2014	\$0.66
				2013	\$1.02
				2004	\$0.99
				Fund Total:	\$1,363,498.12
				District Total:	\$1,363,498.12



District	Fund	Account	Description	Year	Period Revenue
SOUTH	ERN LAN	E COUNTY FIRE PROTECTION DIS			
	60-6064	SOUTHERN LANE COUNTY FIRE PR	OTECTION DISTRICT		
		60-6064-27101	Revenue	1998	\$0.21
				1991	\$0.46
		60-6064-27102	Interest Revenue	1998	\$0.31
				1991	\$0.90
				Fund Total:	\$1.88
				District Total:	\$1.88



LANE COUNTY

District	Fund	Account	Description	Year	Period Revenue
SWISSH	IOME DE	ADWOOD RURAL FIRE PROTECTION			
	60-6068	SWISSHOME DEADWOOD RFPD			
		60-6068-27101	Revenue	2018	\$22,391.37
				2017	\$17.65
				2016	\$5.68
				2015	\$6.20
				2014	\$0.05
				2013	\$0.06
				2004	\$0.03
				1998	\$0.02
				1991	\$0.04
		60-6068-27102	Interest Revenue	2017	\$0.94
				2016	\$0.74
				2015	\$1.25
				2014	\$0.01
				2013	\$0.02
				2004	\$0.03
				1998	\$0.03
				1991	\$0.08
				Fund Total:	\$22,424.20
				District Total:	\$22,424.20



Fund Revenue Distribution For Period From 11-08-2018 To 11-14-2018

District	Fund	Account	Description	Year	Period Revenue
UPPER	MCKENZ	IE RURAL FIRE PROTECTION DIS			
	60-6075	UPPER MCKENZIE RFPD			
		60-6075-27101	Revenue	2018	\$89,218.10
				2017	\$71.41
				2016	\$23.05
				2015	\$25.11
				2014	\$0.20
				2013	\$0.24
				2004	\$0.07
				1998	\$0.04
				1991	\$0.04
		60-6075-27102	Interest Revenue	2017	\$3.77
				2016	\$2.98
				2015	\$5.06
				2014	\$0.06
				2013	\$0.08
				2004	\$0.07
				1998	\$0.06
				1991	\$0.07
				Fund Total:	\$89,350.41
				District Total:	\$89,350.41

Run: 11/20/2018 11:05:26 AM



District	Fund	Account	Description	Year	Period Revenue
WILLAK	ENZIE R	URAL FIRE PROTECTION DIST			
	60-6080	WILLAKENZIE RFPD			
		60-6080-27101	Revenue	2018	\$216,800.10
				2017	\$169.45
				2016	\$54.42
				2015	\$59.52
				2014	\$0.48
				2013	\$0.62
				2004	\$0.34
				1998	\$0.22
				1991	\$0.33
		60-6080-27102	Interest Revenue	2017	\$8.93
				2016	\$7.02
				2015	\$11.99
				2014	\$0.13
				2013	\$0.22
				2004	\$0.34
				1998	\$0.33
				1991	\$0.66
				Fund Total:	\$217,115.10
				District Total:	\$217,115.10



Fund Revenue Distribution For Period From 11-08-2018 To 11-14-2018

District	Fund	Account	Description	Year	Period Revenue
ZUMWA	LT RURA	L FIRE PROTECTION DISTRICT			
	60-6084	ZUMWALT RFPD			
		60-6084-27101	Revenue	2018	\$121,750.78
				2017	\$94.45
				2016	\$31.23
				2015	\$32.47
				2014	\$0.25
				2013	\$0.30
				2004	\$0.17
				1998	\$0.10
				1991	\$0.22
		60-6084-27102	Interest Revenue	2017	\$4.98
				2016	\$4.03
				2015	\$6.54
				2014	\$0.07
				2013	\$0.11
				2004	\$0.17
				1998	\$0.15
				1991	\$0.43
				Fund Total:	\$121,926.45
				District Total:	\$121,926.45

Run: 11/20/2018 11:05:26 AM



District	Fund	Account	Description	Year	Period Revenue
FERN R	IDGE LIB	RARY DISTRICT			
	69-6925	FERN RIDGE LIBRARY DISTRICT			
		69-6925-27101	Revenue	2018	\$257,013.17
				2017	\$201.23
				2016	\$55.01
				2015	\$58.44
				2014	\$0.46
				2013	\$0.54
				2004	\$0.16
				1998	\$0.09
		69-6925-27102	Interest Revenue	2017	\$10.61
				2016	\$7.11
				2015	\$11.76
				2014	\$0.13
				2013	\$0.19
				2004	\$0.16
				1998	\$0.13
				Fund Total:	\$257,359.19
				District Total:	\$257,359.19



LANE COUNTY

District	Fund	Account	Description	Year	Period Revenue			
LANE LIBRARY DISTRICT								
	69-6950	LANE LIBRARY DISTRICT						
		69-6950-27101	Revenue	2018	\$160,121.16			
				2017	\$123.12			
				2016	\$39.32			
				2015	\$42.48			
				2014	\$0.33			
				2013	\$0.41			
		69-6950-27102	Interest Revenue	2017	\$6.50			
				2016	\$5.07			
				2015	\$8.56			
				2014	\$0.09			
				2013	\$0.14			
				Fund Total:	\$160,347.18			
				District Total:	\$160,347.18			



District	Fund	Account	Description	Year	Period Revenue
SIUSLA	W PUBLI	C LIBRARY DISTRICT			
	69-6975	SIUSLAW PUBLIC LIBRA	ARY DISTRICT		
		69-6975-27101	Revenue	2018	\$369,728.87
				2017	\$288.59
				2016	\$92.58
				2015	\$100.90
				2014	\$0.80
				2013	\$0.99
				2004	\$0.57
				1998	\$0.35
				1991	\$0.43
		69-6975-27102	Interest Revenue	2017	\$15.21
				2016	\$11.96
				2015	\$20.32
				2014	\$0.22
				2013	\$0.35
				2004	\$0.57
				1998	\$0.50
				1991	\$0.85
				Fund Total:	\$370,264.06
				District Total:	\$370,264.06



LANE COUNTY

Fund Revenue Distribution For Period

From 11-08-2018 To 11-14-2018

District	Fund	Account	Description	Year	Period Revenue
DO NOT	USE - S	EE PARRPRD			_
	70-7011	RIVER ROAD PARK & REC - GAP BO	DND		
		70-7011-27101	Revenue	1998	\$0.02
		70-7011-27102	Interest Revenue	1998	\$0.03
				Fund Total:	\$0.05
			С	District Total:	\$0.05



LANE COUNTY

District	Fund	Account	Description	Year	Period Revenue
DO NOT	USE - S	EE PAWPRD			_
	70-702	1 WILLAMALANE PARK & RECREATIO	N DIST - GAP BONDS		
		70-7021-27101	Revenue	1998	\$0.06
		70-7021-27102	Interest Revenue	1998	\$0.09
				Fund Total:	\$0.15
			Di	strict Total:	\$0.15



District	Fund	Account	Description	Year	Period Revenue
RIVER F	ROAD PA	RK & RECREATION DISTRICT			
	70-7010	RIVER ROAD PARK & RECF	REATION DISTRICT		
		70-7010-27101	Revenue	2018	\$727,564.09
				2017	\$565.79
				2016	\$182.65
				2015	\$199.06
				2014	\$1.72
				2013	\$2.15
				2004	\$1.08
				1998	\$0.69
				1991	\$1.40
		70-7010-27102	Interest Revenue	2017	\$29.84
				2016	\$23.56
				2015	\$40.08
				2014	\$0.48
				2013	\$0.76
				2004	\$1.08
				1998	\$1.00
				1991	\$2.76
				Fund Total:	\$728,618.19
				District Total:	\$728,618.19



LANE COUNTY

District	Fund	Account	Description	Year	Period Revenue
WILLAN	IALANE F	PARK & RECREATION DISTR	RICT		
	70-7020	WILLAMALANE PARK &	RECREATION DISTRICT		
		70-7020-27101	Revenue	2018	\$4,301,213.36
				2017	\$3,375.32
				2016	\$1,095.25
				2015	\$1,187.02
				2014	\$9.83
				2013	\$12.19
				2004	\$5.72
				1998	\$3.00
				1991	\$6.75
		70-7020-27102	Interest Revenue	2017	\$177.94
				2016	\$141.37
				2015	\$239.02
				2014	\$2.71
				2013	\$4.30
				2004	\$5.72
				1998	\$4.34
				1991	\$13.32
				Fund Total:	\$4,307,497.16
				District Total:	\$4,307,497.16



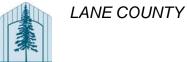
District	Fund	Account	Description	Year	Period Revenue
ALSEA S	SCHOOL	DISTRICT 7J			
	45-4114	4 ALSEA SCHOOL DISTRI	CT 7J		
		45-4114-27101	Revenue	2018	\$3,657.79
				2017	\$2.85
				2016	\$0.92
				2015	\$1.00
				2014	\$0.01
				2013	\$0.01
				1991	\$0.03
		45-4114-27102	Interest Revenue	2017	\$0.22
				2016	\$0.17
				2015	\$0.31
				2004	\$0.01
				1998	\$0.01
				1991	\$0.09
				Fund Total:	\$3,663.42
				District Total:	\$3,663.42



District	Fund	Account	Description	Year	Period Revenue
BETHEL	ссноо	L DISTRICT 52			
	45-4052	BETHEL SCHOOL DISTRI	ICT 52		
		45-4052-27101	Revenue	2018	\$6,065,528.88
				2017	\$4,651.44
				2016	\$1,452.80
				2015	\$2,111.39
				2014	\$16.59
				2013	\$19.97
				2005	\$0.01
				2004	\$11.55
				1998	\$6.85
				1991	\$21.05
		45-4052-27102	Interest Revenue	2017	\$378.36
				2016	\$289.33
				2015	\$655.99
				2014	\$7.07
				2013	\$10.86
				2005	\$0.01
				2004	\$17.85
				1998	\$15.30
				1991	\$64.08
				Fund Total:	\$6,075,259.38
	47-4521	BETHEL SCHOOL DISTRI	ICT 52 BOND		
		47-4521-27101	Revenue	2018	\$1,877,193.28
				2017	\$1,486.26
				2016	\$469.40
		47-4521-27102	Interest Revenue	2017	\$120.89
				2016	\$93.48
				Fund Total:	\$1,879,363.31
				District Total:	\$7,954,622.69



District	Fund	Account	Description	Year	Period Revenue
BLACHI	LY SCHO	OL DISTRICT 90			
	45-4090	BLACHLY SCHOOL DISTRICT			
		45-4090-27101	Revenue	2018	\$112,806.84
				2017	\$88.25
				2016	\$28.37
				2015	\$31.09
				2014	\$0.24
				2013	\$0.29
				2004	\$0.15
				1998	\$0.08
				1991	\$0.59
		45-4090-27102	Interest Revenue	2017	\$7.18
				2016	\$5.64
				2015	\$9.66
				2014	\$0.10
				2013	\$0.16
				2004	\$0.24
				1998	\$0.19
				1991	\$1.81
				Fund Total:	\$112,980.88
				District Total:	\$112,980.88



Fund Revenue Distribution For Period

From 11-08-2018 To 11-14-2018

District	Fund	Account	Description	Year	Period Revenue
CRESW	ELL SCH	OOL DISTRICT 40			
	45-4040	CRESWELL SCHOOL DISTRICT 40			
		45-4040-27101	Revenue	2018	\$1,899,062.44
				2017	\$1,478.53
				2016	\$526.71
				2015	\$572.42
				2014	\$4.62
				2013	\$5.61
				2004	\$2.51
				1998	\$0.84
				1991	\$3.85
		45-4040-27102	Interest Revenue	2017	\$120.28
				2016	\$104.89
				2015	\$177.85
				2014	\$1.97
				2013	\$3.05
				2004	\$3.88
				1998	\$1.89
				1991	\$11.72
				Fund Total:	\$1,902,083.06
				District Total:	\$1,902,083.06



LANE COUNTY

District	Fund	Account	Description	Year	Period Revenue
CROW-	APPLEG/	ATE-LORANE SCHOOL DIST	RICT 66		
	45-4066	CROW-APPLEGATE-LOF	RANE SCHOOL DISTRICT 66		
		45-4066-27101	Revenue	2018	\$639,740.96
				2017	\$479.29
				2016	\$130.95
				2015	\$137.80
				2014	\$1.07
				2013	\$1.29
				2004	\$0.75
				1998	\$0.47
				1991	\$1.91
		45-4066-27102	Interest Revenue	2017	\$38.99
				2016	\$26.08
				2015	\$42.80
				2014	\$0.46
				2013	\$0.70
				2004	\$1.14
				1998	\$1.05
				1991	\$5.81
				Fund Total:	\$640,611.52
				District Total:	\$640,611.52



LANE COUNTY

District	Fund	Account	Description	Year	Period Revenue
EUGENE	E SCHOO	L DISTRICT 4J			
	45-4004	EUGENE SCHOOL DISTRICT 4J			
		45-4004-27101	Revenue	2018	\$42,465,643.10
				2017	\$32,363.47
				2016	\$10,184.40
				2015	\$10,987.67
				2014	\$85.65
				2013	\$101.64
				2005	\$0.03
				2004	\$50.22
				1998	\$24.34
				1991	\$103.35
		45-4004-27102	Interest Revenue	2017	\$2,632.55
				2016	\$2,028.26
				2015	\$3,413.77
				2014	\$36.51
				2013	\$55.27
				2005	\$0.05
				2004	\$77.60
				1998	\$54.38
				1991	\$314.37
				Fund Total:	\$42,528,156.63
				District Total:	\$42,528,156.63



District	Fund	Account	Description	Year	Period Revenue
FERN R	IDGE SCI	HOOL DISTRICT 28J			
	45-4028	FERN RIDGE SCHOOL DISTRICT 28.	I		
		45-4028-27101	Revenue	2018	\$2,405,468.95
				2017	\$1,867.68
				2016	\$591.83
				2015	\$643.94
				2014	\$5.03
				2013	\$6.18
				2004	\$3.10
				1998	\$1.68
				1991	\$5.48
		45-4028-27102	Interest Revenue	2017	\$151.92
				2016	\$117.86
				2015	\$200.05
				2014	\$2.15
				2013	\$3.36
				2004	\$4.78
				1998	\$3.76
				1991	\$16.69
				Fund Total:	\$2,409,094.44
				District Total:	\$2,409,094.44



District	Fund	Account	Description	Year	Period Revenue
HARRISI	BURG SC	HOOL DISTRICT 7			
	45-4055	HARRISBURG SCHOOL DIST	RICT/WYATT		
		45-4055-27101	Revenue	1998	\$0.01
				1991	\$0.11
		45-4055-27102	Interest Revenue	1998	\$0.02
				1991	\$0.35
				Fund Total:	\$0.49
	45-4155	HARRISBURG SCHOOL DIST	RICT		
		45-4155-27101	Revenue	2018	\$87,033.59
				2017	\$65.43
				2016	\$21.01
				2015	\$23.46
				2014	\$0.18
				2013	\$0.22
				2004	\$0.12
				1998	\$0.06
				1991	\$0.16
		45-4155-27102	Interest Revenue	2017	\$5.33
				2016	\$4.19
				2015	\$7.29
				2014	\$0.08
				2013	\$0.12
				2004	\$0.20
				1998	\$0.13
				1991	\$0.48
				Fund Total:	\$87,162.05
				District Total:	\$87,162.54



Fund Revenue Distribution For Period From 11-08-2018 To 11-14-2018

District	Fund	Account	Description	Year	Period Revenue
JUNCTI	ON CITY	SCHOOL DISTRICT 69			
	45-4069	JUNCTION CITY SCHOO	L DISTRICT 69		
		45-4069-27101	Revenue	2018	\$2,627,616.59
				2017	\$2,033.63
				2016	\$648.05
				2015	\$518.37
				2014	\$4.08
				2013	\$4.81
				2004	\$2.37
				1998	\$1.82
				1991	\$7.12
		45-4069-27102	Interest Revenue	2017	\$165.42
				2016	\$129.06
				2015	\$161.06
				2014	\$1.74
				2013	\$2.61
				2004	\$3.66
				1998	\$4.06
				1991	\$21.67
				Fund Total:	\$2,631,326.12
				District Total:	\$2,631,326.12

Page 1



District	Fund	Account	Description	Year	Period Revenue
LANE C	OMMUNI	TY COLLEGE			
	48-4180	LANE COMMUNITY COLLEGE			
		48-4180-27101	Revenue	2018	\$10,420,229.20
				2017	\$8,092.69
				2016	\$2,562.25
				2015	\$2,710.37
				2014	\$22.42
				2013	\$27.21
				2005	\$0.01
				2004	\$14.16
				1998	\$8.07
				1991	\$27.67
		48-4180-27102	Interest Revenue	2017	\$658.29
				2016	\$510.28
				2015	\$842.08
				2014	\$9.56
				2013	\$14.80
				2005	\$0.01
				2004	\$21.87
				1998	\$18.03
				1991	\$84.21
				Fund Total:	\$10,435,853.18
				District Total:	\$10,435,853.18



District	Fund	Account	Description	Year	Period Revenue
LANE E	DUCATIO	N SERVICE DISTRICT			
	05-0000	LANE EDUCATION SERVICE DISTRI	СТ		
		05-0000-27101	Revenue	2018	\$2,733,224.61
				2017	\$2,118.67
				2016	\$673.84
				2015	\$732.09
				2014	\$5.75
				2013	\$6.93
				2004	\$3.55
				1998	\$1.99
				1991	\$9.85
		05-0000-27102	Interest Revenue	2017	\$172.34
				2016	\$134.19
				2015	\$227.45
				2014	\$2.45
				2013	\$3.77
				2004	\$5.48
				1998	\$4.43
				1991	\$29.97
				Fund Total:	\$2,737,357.36
				District Total:	\$2,737,357.36



District	Fund	Account	Description	Year	Period Revenue
LINCOL	N COUNT	TY SCHOOL DISTRICT 143			
	45-4143	LINCOLN COUNTY SCHO	OL DISTRICT		
		45-4143-27101	Revenue	2018	\$92,697.89
				2017	\$72.05
				2016	\$23.08
				2015	\$25.50
				2014	\$0.20
				2013	\$0.24
				2004	\$0.11
				1998	\$0.07
				1991	\$0.21
		45-4143-27102	Interest Revenue	2017	\$5.85
				2016	\$4.59
				2015	\$7.93
				2014	\$0.08
				2013	\$0.13
				2004	\$0.17
				1998	\$0.15
				1991	\$0.64
				Fund Total:	\$92,838.89
	45-4165	LINCOLN COUNTY SCHO	OL DISTRICT 165		
		45-4165-27101	Revenue	2004	\$0.01
				1998	\$0.01
				1991	\$0.04
		45-4165-27102	Interest Revenue	2004	\$0.02
				1998	\$0.01
				1991	\$0.12
				Fund Total:	\$0.21
				District Total:	\$92,839.10



Fund Revenue Distribution For Period From 11-08-2018 To 11-14-2018

District	Fund	Account	Description	Year	Period Revenue
LINN-BE	NTON-L	NCOLN ESD			
	45-4170	LINN-BENTON-LINCOLN ESD			
		45-4170-27101	Revenue	2018	\$11,120.65
				2017	\$8.69
				2016	\$2.78
				2015	\$3.06
				2014	\$0.02
				2013	\$0.02
				2004	\$0.01
				1998	\$0.01
				1991	\$0.01
		45-4170-27102	Interest Revenue	2017	\$0.71
				2016	\$0.56
				2015	\$0.95
				2014	\$0.01
				2013	\$0.01
				2004	\$0.02
				1998	\$0.02
				1991	\$0.04
				Fund Total:	\$11,137.57
				District Total:	\$11,137.57

Run: 11/20/2018 11:05:26 AM



District	Fund	Account	Description	Year	Period Revenue
LOWELI	L SCHOO	L DISTRICT 71			
	45-4071	LOWELL SCHOOL DISTRICT 71			
		45-4071-27101	Revenue	2018	\$534,310.67
				2017	\$341.92
				2016	\$103.17
				2015	\$110.40
				2014	\$0.85
				2013	\$1.02
				2004	\$0.59
				1998	\$0.33
				1991	\$1.41
		45-4071-27102	Interest Revenue	2017	\$27.81
				2016	\$20.54
				2015	\$34.30
				2014	\$0.36
				2013	\$0.55
				2004	\$0.91
				1998	\$0.74
				1991	\$4.28
				Fund Total:	\$534,959.85
				District Total:	\$534,959.85



District	Fund	Account	Description	Year	Period Revenue
MAPLET	TON SCH	OOL DISTRICT 32			
	45-4032	MAPLETON SCHOOL DISTRICT 32			
		45-4032-27101	Revenue	2018	\$319,572.59
				2017	\$249.92
				2016	\$79.41
				2015	\$67.27
				2014	\$0.52
				2013	\$0.64
				2004	\$0.36
				1998	\$0.22
				1991	\$1.41
		45-4032-27102	Interest Revenue	2017	\$20.33
				2016	\$15.81
				2015	\$20.90
				2014	\$0.22
				2013	\$0.35
				2004	\$0.56
				1998	\$0.49
				1991	\$4.30
				Fund Total:	\$320,035.30
				District Total:	\$320,035.30



District	Fund	Account	Description	Year	Period Revenue
MARCO	LA SCHO	OL DISTRICT 79J			
	45-4079	MARCOLA SCHOOL DISTRICT 79J			
		45-4079-27101	Revenue	2018	\$472,611.61
				2017	\$364.76
				2016	\$116.98
				2015	\$126.17
				2014	\$0.68
				2013	\$0.81
				2004	\$0.40
				1998	\$0.31
				1991	\$0.63
		45-4079-27102	Interest Revenue	2017	\$29.68
				2016	\$23.29
				2015	\$39.20
				2014	\$0.29
				2013	\$0.44
				2004	\$0.63
				1998	\$0.69
				1991	\$1.93
				Fund Total:	\$473,318.50
				District Total:	\$473,318.50



District	Fund	Account	Description	Year	Period Revenue
MCKENZ	ZIE SCHO	OOL DISTRICT 68			
	45-4068	MCKENZIE SCHOOL DISTRICT 68			
		45-4068-27101	Revenue	2018	\$682,707.10
				2017	\$529.54
				2016	\$243.42
				2015	\$264.92
				2014	\$2.10
				2013	\$2.58
				2004	\$1.32
				1998	\$0.80
				1991	\$2.23
		45-4068-27102	Interest Revenue	2017	\$43.08
				2016	\$48.46
				2015	\$82.30
				2014	\$0.90
				2013	\$1.41
				2004	\$2.04
				1998	\$1.80
				1991	\$6.80
				Fund Total:	\$683,940.80
				District Total:	\$683,940.80

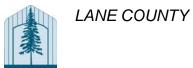


LANE COUNTY

District	Fund	Account	Description	Year	Period Revenue
MONRO	E SCHOO	DL DISTRICT 1J			
	45-4102	MONROE SCHOOL DISTRICT 1J			
		45-4102-27101	Revenue	2018	\$35,891.59
				2017	\$17.87
				2016	\$5.79
				2015	\$6.21
				2014	\$0.05
				2013	\$0.06
				2004	\$0.03
				1998	\$0.02
				1991	\$0.08
		45-4102-27102	Interest Revenue	2017	\$1.46
				2016	\$1.16
				2015	\$1.92
				2014	\$0.02
				2013	\$0.04
				2004	\$0.06
				1998	\$0.05
				1991	\$0.25
				Fund Total:	\$35,926.66
				District Total:	\$35,926.66



District	Fund	Account	Description	Year	Period Revenue
OAKRID	GE SCHO	OOL DISTRICT 76			
	45-4076	OAKRIDGE SCHOOL DISTRICT 76			
		45-4076-27101	Revenue	2018	\$579,647.82
				2017	\$457.55
				2016	\$147.90
				2015	\$158.07
				2014	\$1.22
				2013	\$1.50
				2004	\$0.86
				1998	\$0.40
				1991	\$2.50
		45-4076-27102	Interest Revenue	2017	\$37.23
				2016	\$29.46
				2015	\$49.11
				2014	\$0.52
				2013	\$0.82
				2004	\$1.32
				1998	\$0.89
				1991	\$7.61
				Fund Total:	\$580,544.78
				District Total:	\$580,544.78



District	Fund	Account	Description	Year	Period Revenue
PLEASA	NT HILL	SCHOOL DISTRICT 1			
	45-4001	I PLEASANT HILL SCHOO	DL DISTRICT 1		
		45-4001-27101	Revenue	2018	\$1,631,688.78
				2017	\$1,244.37
				2016	\$393.78
				2015	\$421.31
				2014	\$3.21
				2013	\$3.86
				2004	\$2.22
				1998	\$1.15
				1991	\$4.31
		45-4001-27102	Interest Revenue	2017	\$101.23
				2016	\$78.42
				2015	\$130.90
				2014	\$1.37
				2013	\$2.09
				2004	\$3.43
				1998	\$2.57
				1991	\$13.13
				Fund Total:	\$1,634,096.13
				District Total:	\$1,634,096.13



Fund Revenue Distribution For Period From 11-08-2018 To 11-14-2018

District	Fund	Account	Description	Year	Period Revenue
SIUSLA	W SCHO	OL DISTRICT 97J			
	45-4097	SIUSLAW SCHOOL DISTRICT 97J			
		45-4097-27101	Revenue	2018	\$3,802,084.56
				2017	\$2,987.08
				2016	\$951.30
				2015	\$1,025.97
				2014	\$8.17
				2013	\$10.03
				2004	\$4.87
				1998	\$2.22
				1991	\$8.98
		45-4097-27102	Interest Revenue	2017	\$242.98
				2016	\$189.46
				2015	\$318.75
				2014	\$3.48
				2013	\$5.45
				2004	\$7.51
				1998	\$4.95
				1991	\$27.33
				Fund Total:	\$3,807,883.09
				District Total:	\$3,807,883.09

Run: 11/20/2018 11:05:26 AM



District	Fund	Account	Description	Year	Period Revenue
SOUTH	LANE SC	HOOL DISTRICT 45J			
	45-4045	SOUTH LANE SCHOOL DISTRICT	45J		
		45-4045-27101	Revenue	2018	\$3,714,687.56
				2017	\$2,910.45
				2016	\$968.35
				2015	\$939.56
				2014	\$7.40
				2013	\$9.35
				2004	\$4.84
				1998	\$2.00
				1991	\$11.04
		45-4045-27102	Interest Revenue	2017	\$236.75
				2016	\$192.85
				2015	\$291.92
				2014	\$3.15
				2013	\$5.08
				2004	\$7.48
				1998	\$4.46
				1991	\$33.60
				Fund Total:	\$3,720,315.84
				District Total:	\$3,720,315.84



LANE COUNTY

District	Fund	Account	Description	Year	Period Revenue
SPRING	FIELD SC	CHOOL DISTRICT 19			
	45-4019	SPRINGFIELD SCHOOL DISTRICT 19)		
		45-4019-27101	Revenue	2018	\$12,468,477.14
				2017	\$9,809.96
				2016	\$3,139.32
				2015	\$3,358.52
				2014	\$26.28
				2013	\$30.98
				2005	\$0.01
				2004	\$15.95
				1998	\$9.94
				1991	\$40.58
		45-4019-27102	Interest Revenue	2017	\$797.99
				2016	\$625.21
				2015	\$1,043.47
				2014	\$11.21
				2013	\$16.85
				2005	\$0.01
				2004	\$24.65
				1998	\$22.20
				1991	\$123.52
				Fund Total:	\$12,487,573.79
				District Total:	\$12,487,573.79



Fund Revenue Distribution For Period

From 11-08-2018 To 11-14-2018

District	Fund	Account	Description	Year	Period Revenue
LANE C	OUNTY I	METROPOLITAN WW SER DI	STICT		
	81-810	1 LC METROPOLITAN WW	SERVICE DISTRICT		
		81-8101-27101	Revenue	1998	\$1.14
				1991	\$5.61
		81-8101-27102	Interest Revenue	1998	\$1.65
				1991	\$11.06
				Fund Total:	\$19.46
				District Total:	\$19.46



Fund Revenue Distribution For Period From 11-08-2018 To 11-14-2018

District	Fund	Account	Description	Year	Period Revenue
PORT O	F SIUSL	AW			
	75-0000	PORT OF SIUSLAW			
		75-0000-27101	Revenue	2018	\$120,266.44
				2017	\$93.97
				2016	\$30.27
				2015	\$32.92
				2014	\$0.26
				2013	\$0.32
				2004	\$0.16
				1998	\$0.09
				1991	\$0.16
		75-0000-27102	Interest Revenue	2017	\$4.95
				2016	\$3.91
				2015	\$6.62
				2014	\$0.07
				2013	\$0.11
				2004	\$0.16
				1998	\$0.12
				1991	\$0.31
				Fund Total:	\$120,440.84
				District Total:	\$120,440.84

Run: 11/20/2018 11:05:26 AM



LANE COUNTY

District	Fund	Account	Description	Year	Period Revenue
WESTER	RN LANE	AMBULANCE DISTRICT			
	65-0000	WESTERN LANE AMBULANCE DISTR	RICT		
		65-0000-27101	Revenue	2018	\$579,732.70
				2017	\$451.97
				2016	\$144.83
				2015	\$157.78
				2014	\$1.26
				2013	\$1.55
				2004	\$0.31
				1998	\$0.17
				1991	\$0.29
		65-0000-27102	Interest Revenue	2017	\$23.83
				2016	\$18.69
				2015	\$31.77
				2014	\$0.35
				2013	\$0.55
				2004	\$0.31
				1998	\$0.25
				1991	\$0.56
				Fund Total:	\$580,567.17
				District Total:	\$580,567.17



District	Fund	Account	Description	Year	Period Revenue
DEARBO	ORN ISLA	ND WATER CONTR	OL DISTRICT		
	68-9010	DEARBORN ISL	AND WATER CONTROL DISTRICT		
		68-9010-27101	Revenue	2018	\$1,912.14
				2017	\$1.53
				2016	\$0.77
				2015	\$0.87
				2014	\$0.01
				2013	\$0.01
		68-9010-27102	Interest Revenue	2017	\$0.08
				2016	\$0.11
				2015	\$0.17
				Fund Total:	\$1,915.69
				District Total:	\$1,915.69



LANE COUNTY

District	Fund	Account	Description	Year	Period Revenue
DEXTER	SANITA	RY DISTRICT			
	74-0000	DEXTER SANITARY DISTRICT			
		74-0000-27101	Revenue	2018	\$4,368.49
				2015	\$1.04
				2014	\$0.02
				2013	\$0.01
		74-0000-27102	Interest Revenue	2015	\$0.21
				1991	\$0.01
				Fund Total:	\$4,369.78
				District Total:	\$4,369.78



Fund Revenue Distribution For Period

From 11-08-2018 To 11-14-2018

District	Fund	Account	Description	Year	Period Revenue
FERTILE	DISTRIC	CT IMPROVEMENT			
	68-6830	FERTILE DISTRICT IMPROVEMENT			
		68-6830-27101	Revenue	2018	\$609.26
				2017	\$0.50
				2016	\$0.16
				2015	\$0.19
		68-6830-27102	Interest Revenue	2017	\$0.02
				2016	\$0.02
				2015	\$0.05
				Fund Total:	\$610.20
				District Total:	\$610.20



District	Fund	Account	Description	Year	Period Revenue
M S PAF	RK COM	MUNITY RELATIONS PROGR	АМ		
	57-0000	M S PARK COMMUNITY	RELATIONS FEE		
		57-0000-27101	Revenue	2018	\$17,860.52
				2017	\$13.85
				2016	\$4.53
				2015	\$5.88
				2014	\$0.05
				2013	\$0.06
				2004	\$0.05
				1998	\$0.02
				1991	\$0.04
		57-0000-27102	Interest Revenue	2017	\$0.73
				2016	\$0.59
				2015	\$1.19
				2014	\$0.01
				2013	\$0.02
				2004	\$0.05
				1998	\$0.03
				1991	\$0.09
				Fund Total:	\$17,887.71
				District Total:	\$17,887.71



District Fund	Account	Description	Year	Period Revenue
NOTI LIGHTING				
64-0000	NOTI LIGHTING			
	64-0000-27101	Revenue	2018	\$141.48
			2016	\$0.10
			2015	\$0.11
	64-0000-27102	Interest Revenue	2016	\$0.01
			2015	\$0.02
			Fund Total:	\$141.72
			District Total:	\$141.72



LANE COUNTY

District	Fund	Account	Description	Year	Period Revenue			
COBUR	COBURG URBAN RENEWAL DISTRICT							
	50-5006	COBURG URBAN RENEWAL AGENC	Υ					
		50-5006-27101	Revenue	2018	\$149,089.96			
				2017	\$113.46			
				2016	\$35.62			
				2015	\$28.45			
				2014	\$0.28			
				2013	\$0.25			
				2004	\$0.26			
		50-5006-27102	Interest Revenue	2017	\$5.98			
				2016	\$4.59			
				2015	\$5.73			
				2014	\$0.08			
				2013	\$0.08			
				2004	\$0.25			
				Fund Total:	\$149,284.99			
				District Total:	\$149,284.99			



LANE COUNTY

Fund Revenue Distribution For Period From 11-08-2018 To 11-14-2018

District	Fund	Account	Description	Year	Period Revenue
EUGENE	URBAN	RENEWAL DOWNTOWN			
	50-5031	EUGENE URBAN RENEWAL DOWNTO	OWN		
		50-5031-27101	Revenue	2018	\$958,123.00
				2017	\$673.40
				2016	\$221.84
				2015	\$235.81
				2014	\$1.83
				2013	\$2.23
				2004	\$1.85
				1998	\$0.94
				1991	\$3.11
		50-5031-27102	Interest Revenue	2017	\$35.51
				2016	\$28.63
				2015	\$47.49
				2014	\$0.50
				2013	\$0.78
				2004	\$1.85
				1998	\$1.36
				1991	\$6.14
				Fund Total:	\$959,386.27
				District Total:	\$959,386.27

Page 1



District	Fund	Account	Description	Year	Period Revenue
EUGEN	E URBAN	RENEWAL RIVERFRONT			
	50-5033	EUGENE URBAN RENEWAL RIVER	FRONT		
		50-5033-27101	Revenue	2018	\$888,743.56
				2017	\$688.99
				2016	\$206.85
				2015	\$177.47
				2014	\$1.20
				2013	\$1.47
				2004	\$0.46
				1998	\$0.27
				1991	\$0.17
		50-5033-27102	Interest Revenue	2017	\$36.33
				2016	\$26.71
				2015	\$35.74
				2014	\$0.33
				2013	\$0.52
				2004	\$0.46
				1998	\$0.39
				1991	\$0.34
				Fund Total:	\$889,921.26
				District Total:	\$889,921.26



District Fund	Account	Description	Year	Period Revenue			
EUGENE URBA	EUGENE URBAN RENEWAL SL DOWNTOWN						
50-503	2 EUGENE URBAN RENEWAL SPECIA	L LEVY - DOWNTOWN					
	50-5032-27101	Revenue	1998	\$0.89			
	50-5032-27102	Interest Revenue	1998	\$1.30			
			Fund Total:	\$2.19			
		D	istrict Total:	\$2.19			



District	Fund	Account	Description	Year	Period Revenue
SPRING	FIELD E	CONOMIC DEVELOPMENT AC	BENCY		
	50-5056	SPRINGFIELD DOWNTOW	/N URBAN RENEWAL		
		50-5056-27101	Revenue	2018	\$289,283.42
				2017	\$161.16
				2016	\$39.67
				2015	\$39.48
				2014	\$0.39
				2013	\$0.31
		50-5056-27102	Interest Revenue	2017	\$8.49
				2016	\$5.13
				2015	\$7.94
				2014	\$0.11
				2013	\$0.11
				Fund Total:	\$289,546.21
	50-5057	GLENWOOD URBAN REN	EWAL		
		50-5057-27101	Revenue	2018	\$387,666.56
				2017	\$275.25
				2016	\$92.16
				2015	\$97.78
				2014	\$0.77
				2013	\$0.86
		50-5057-27102	Interest Revenue	2017	\$14.51
				2016	\$11.89
				2015	\$19.68
				2014	\$0.21
				2013	\$0.30
				Fund Total:	\$388,179.97
				District Total:	\$677,726.18



District	Fund	Account	Description	Year	Period Revenue			
URBAN	URBAN RENEWAL AGENCY OF CITY OF FLORENCE							
	50-5043	FLORENCE URBAN RENEWAL						
		50-5043-27101	Revenue	2018	\$195,389.10			
				2017	\$135.38			
				2016	\$37.11			
				2015	\$37.76			
				2014	\$0.29			
				2013	\$0.34			
		50-5043-27102	Interest Revenue	2017	\$7.13			
				2016	\$4.79			
				2015	\$7.61			
				2014	\$0.08			
				2013	\$0.12			
				Fund Total:	\$195,619.71			
				District Total:	\$195,619.71			



District	Fund	Account	Description	Year	Period Revenue
VENETA	URBAN	RENEWAL AGENCY			
	50-5061	VENETA URBAN RENEWAL AGE	NCY		
		50-5061-27101	Revenue	2018	\$273,130.23
				2017	\$207.51
				2016	\$67.83
				2015	\$78.37
				2014	\$0.67
				2013	\$0.79
				2004	\$0.38
				1998	\$0.19
				1991	\$0.29
		50-5061-27102	Interest Revenue	2017	\$10.94
				2016	\$8.75
				2015	\$15.79
				2014	\$0.18
				2013	\$0.28
				2004	\$0.38
				1998	\$0.27
				1991	\$0.56
				Fund Total:	\$273,523.41
				District Total:	\$273,523.41



LANE COUNTY

District	Fund	Account	Description	Year	Period Revenue
CRESW	ELL WAT	ER CONTROL DISTRICT			
	67-6707	CRESWELL WATER CO	NTROL DISTRICT		
		67-6707-27101	Revenue	2018	\$347.87
				2017	\$0.28
				2016	\$0.10
				2015	\$0.11
		67-6707-27102	Interest Revenue	2017	\$0.01
				2016	\$0.01
				2015	\$0.02
				Fund Total:	\$348.40
				District Total:	\$348.40



District	Fund	Account	Description	Year	Period Revenue
JUNCTIO	ON CITY	WATER CONTROL-SPECIAL			
	68-6836	JUNCTION CITY WATER CONTROL	SPECIAL DISTRICT		
		68-6836-27101	Revenue	2018	\$14,436.56
				2017	\$11.13
				2016	\$3.60
				2015	\$4.03
				2014	\$0.03
				2013	\$0.02
				2004	\$0.03
		68-6836-27102	Interest Revenue	2017	\$0.59
				2016	\$0.46
				2015	\$0.82
				2014	\$0.01
				2013	\$0.01
				2004	\$0.03
				Fund Total:	\$14,457.32
				District Total:	\$14,457.32



LANE COUNTY

District	Fund	Account	Description	Year	Period Revenue
RIVER F	ROAD WA	TER CONTROL SUBDISTRI	CT 1		
	68-6845	RIVER ROAD WATER CO	ONTROL SUBDISTRICT 1		
		68-6845-27101	Revenue	2018	\$5,014.71
				2017	\$4.03
				2016	\$1.29
				2015	\$1.39
				2014	\$0.01
				2013	\$0.01
				2004	\$0.01
				1991	\$0.01
		68-6845-27102	Interest Revenue	2017	\$0.21
				2016	\$0.16
				2015	\$0.28
				2004	\$0.01
				1998	\$0.01
				1991	\$0.01
				Fund Total:	\$5,022.14
				District Total:	\$5,022.14



District	Fund	Account	Description	Year	Period Revenue
BLUE R	IVER WA	TER DISTRICT			
	67-6705	BLUE RIVER WATER DISTRICT			
		67-6705-27101	Revenue	2018	\$8,629.60
				2017	\$6.28
				2016	\$2.00
				2015	\$2.17
				2014	\$0.02
				2013	\$0.02
				2004	\$0.01
				1998	\$0.01
				1991	\$0.02
		67-6705-27102	Interest Revenue	2017	\$0.33
				2016	\$0.26
				2015	\$0.44
				2013	\$0.01
				2004	\$0.01
				1998	\$0.01
				1991	\$0.03
				Fund Total:	\$8,641.22
				District Total:	\$8,641.22



Fund Revenue Distribution For Period From 11-08-2018 To 11-14-2018

District	Fund	Account	Description	Year	Period Revenue
GLENW	OOD WA	TER DISTRICT			
	67-6710	GLENWOOD WATER DISTRICT			
		67-6710-27101	Revenue	2018	\$69,157.58
				2017	\$55.90
				2016	\$18.57
				2015	\$20.97
				2014	\$0.17
				2013	\$0.22
				2004	\$0.16
				1998	\$0.14
				1991	\$0.22
		67-6710-27102	Interest Revenue	2017	\$2.95
				2016	\$2.40
				2015	\$4.21
				2014	\$0.05
				2013	\$0.07
				2004	\$0.16
				1998	\$0.20
				1991	\$0.43
				Fund Total:	\$69,264.40
				District Total:	\$69,264.40

Run: 11/20/2018 11:05:26 AM



District	Fund	Account	Description	Year	Period Revenue		
HECETA	HECETA WATER PUD						
	67-671	6 HECETA WATER PUD					
		67-6715-27101	Revenue	2015	\$10.17		
				2014	\$0.08		
				2013	\$0.10		
				2004	\$0.07		
				1998	\$0.05		
				1991	\$0.18		
		67-6715-27102	Interest Revenue	2015	\$2.04		
				2014	\$0.02		
				2013	\$0.04		
				2004	\$0.07		
				1998	\$0.08		
				1991	\$0.35		
				Fund Total:	\$13.25		
				District Total:	\$13.25		



LANE COUNTY

District	Fund	Account	Description	Year	Period Revenue
JUNCTIO	ON CITY	WATER CONTROL DISTRICT			
	68-6835	JUNCTION CITY WATER CONTROL	DISTRICT		
		68-6835-27101	Revenue	2018	\$103,786.01
				2017	\$80.33
				2016	\$24.38
				2015	\$26.33
				2014	\$0.19
				2013	\$0.23
				2004	\$0.13
				1998	\$0.12
				1991	\$0.24
		68-6835-27102	Interest Revenue	2017	\$4.22
				2016	\$3.14
				2015	\$5.30
				2014	\$0.05
				2013	\$0.08
				2004	\$0.14
				1998	\$0.17
				1991	\$0.48
				Fund Total:	\$103,931.54
				District Total:	\$103,931.54



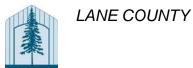
LANE COUNTY

District	Fund	Account	Description	Year	Period Revenue		
MARCO	MARCOLA WATER DISTRICT						
	67-6725	MARCOLA WATER DISTRICT					
		67-6725-27101	Revenue	2018	\$4,544.09		
				2017	\$3.47		
				2016	\$1.09		
				2015	\$1.16		
				2014	\$0.01		
				2013	\$0.01		
				2004	\$0.01		
				1991	\$0.01		
		67-6725-27102	Interest Revenue	2017	\$0.19		
				2016	\$0.15		
				2015	\$0.24		
				2004	\$0.01		
				1991	\$0.01		
				Fund Total:	\$4,550.45		
				District Total:	\$4,550.45		



LANE COUNTY

District	Fund	Account	Description	Year	Period Revenue
MCKEN	ZIE PALI	SADES WATER SUPPLY C	CORP		
	67-6727	MCKENZIE PALISADE	S WATER SUPPLY CORP		
		67-6727-27101	Revenue	2018	\$2,416.00
				2017	\$1.87
				2016	\$0.61
				2015	\$0.65
		67-6727-27102	Interest Revenue	2017	\$0.11
				2016	\$0.09
				2015	\$0.13
				1991	\$0.01
				Fund Total:	\$2,419.47
				District Total:	\$2,419.47



District	Fund	Account	Description	Year	Period Revenue
RAINBO	W WATE	R & FIRE DISTRICT			
	67-6735	RAINBOW WATER & FIRE DISTRICT			
		67-6735-27101	Revenue	2018	\$552,373.96
				2017	\$440.19
				2016	\$143.40
				2015	\$158.30
				2014	\$1.19
				2013	\$1.49
				2004	\$0.70
				1998	\$0.30
				1991	\$0.55
		67-6735-27102	Interest Revenue	2017	\$23.19
				2016	\$18.51
				2015	\$31.87
				2014	\$0.33
				2013	\$0.53
				2004	\$0.70
				1998	\$0.44
				1991	\$1.09
				Fund Total:	\$553,196.74
				District Total:	\$553,196.74



District	Fund	Account	Description	Year	Period Revenue	
RIVER ROAD WATER DISTRICT						
	67-6740	RIVER ROAD WATER DISTRICT				
		67-6740-27101	Revenue	2018	\$379,854.81	
				2017	\$295.20	
				2016	\$95.32	
				2015	\$103.85	
				2014	\$0.82	
				2013	\$1.02	
				2004	\$0.57	
				1998	\$0.36	
				1991	\$0.86	
		67-6740-27102	Interest Revenue	2017	\$15.56	
				2016	\$12.29	
				2015	\$20.91	
				2014	\$0.23	
				2013	\$0.36	
				2004	\$0.57	
				1998	\$0.52	
				1991	\$1.70	
				Fund Total:	\$380,404.95	
				District Total:	\$380,404.95	



District	Fund	Account	Description	Year	Period Revenue	
SHANGRI LA WATER DISTRICT						
	67-6900	SHANGRI LA WATER DISTRICT				
		67-6900-27101	Revenue	2018	\$20,330.60	
				2017	\$15.94	
				2016	\$5.14	
				2015	\$5.62	
				2014	\$0.04	
				2013	\$0.05	
		67-6900-27102	Interest Revenue	2017	\$0.83	
				2016	\$0.66	
				2015	\$1.13	
				2014	\$0.01	
				2013	\$0.02	
				Fund Total:	\$20,360.04	
				District Total:	\$20,360.04	



Fund Revenue Distribution For Period From 11-08-2018 To 11-14-2018

District Fund	Account	Description	Year	Period Revenue
			Report Total:	\$202,909,448.20

(End of Report)